### 2007 Honda Element EX

2007-08 ELECTRICAL Fuse/Relay Boxes - Element

### 2007-08 ELECTRICAL

## **Fuse/Relay Boxes - Element**

# **CONNECTOR TO FUSE/RELAY BOX INDEX**

### UNDER-HOOD FUSE/RELAY BOX

## UNDER-HOOD FUSE/RELAY BOX

Socket	Ref	Terminal	Connects to		
A	11	2	Engine compartment wire harness (see <b>ENGINE COMPARTMENT WIRE HARNESS (LEFT BRANCH) (EXCEPT SC MODEL)</b> )		
A/C compressor clutch relay	6	4			
A/C condenser fan relay	3	4			
В	16	5	Engine compartment wire harness (see <b>ENGINE COMPARTMENT WIRE HARNESS (LEFT BRANCH) (EXCEPT SC MODEL)</b> )		
Blower motor relay	8	4			
С	12	12	Engine compartment wire harness (see <b>ENGINE COMPARTMENT WIRE HARNESS (LEFT BRANCH) (EXCEPT SC MODEL)</b> )		
D	15	14	Engine compartment wire harness (see <b>ENGINE COMPARTMENT WIRE HARNESS (LEFT BRANCH) (EXCEPT SC MODEL)</b> )		
Е	14	7	Engine compartment wire harness (see <b>ENGINE COMPARTMENT WIRE HARNESS (LEFT BRANCH) (EXCEPT SC MODEL)</b> )		
ELD unit	13	3	Engine compartment wire harness (see <b>ENGINE COMPARTMENT WIRE HARNESS (LEFT BRANCH) (EXCEPT SC MODEL)</b> )		
Horn relay	4	4			
Headlight relay <sup>(1)</sup>	10	4			
Headlight relay 1	9	4			
Headlight relay 2	10	4			
Radiator fan relay	5	4			
Rear window defogger relay	7	4			
T101 (Battery)	2		Starter subharness (see <b>STARTER SUBHARNESS</b> )		
T102 (Alternator)	1		Starter subharness (see <b>STARTER SUBHARNESS</b> )		
(1) Except SC model					

(2) SC model

### 2007 Honda Element EX

2007-08 ELECTRICAL Fuse/Relay Boxes - Element

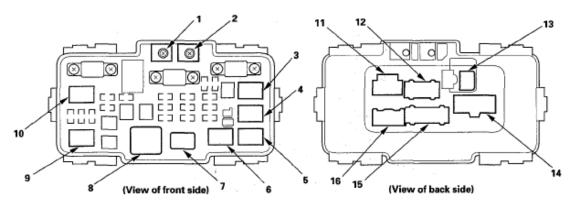


Fig. 1: Identifying Under-Hood Fuse/Relay Box Courtesy of AMERICAN HONDA MOTOR CO., INC.

### **UNDER-DASH FUSE/RELAY BOX**

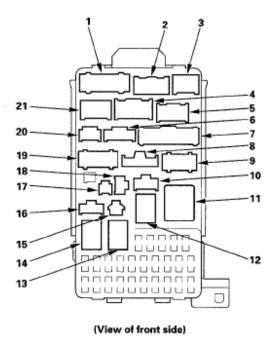
#### **UNDER-DASH FUSE/RELAY BOX**

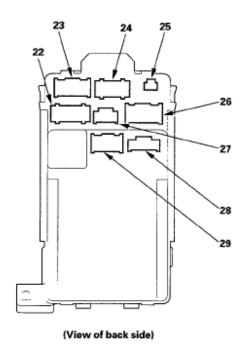
UNDER-DASH FUSE/RI Socket		Terminal	Connects to
A	2	5	Dashboard wire harness B (see <b>DASHBOARD WIRE HARNESS B</b> )
В	3	6	Dashboard wire harness B (see <b>DASHBOARD WIRE HARNESS B</b> )
C	1	14	Dashboard wire harness B (see <b>DASHBOARD WIRE HARNESS B</b> )
D	4	1 /	ECM/PCM wire harness (see <u>ECM/PCM WIRE</u> <u>HARNESS</u> )
E	5	1.3	ECM/PCM wire harness (see <u>ECM/PCM WIRE</u> <u>HARNESS</u> )
F	19		Dashboard wire harness A (see <u>DASHBOARD WIRE</u> <u>HARNESS A (LEFT BRANCH)</u> )
G	9	1()	ECM/PCM wire harness (see <u>ECM/PCM WIRE</u> <u>HARNESS</u> )
Н	8	<b>4 H</b>	ECM/PCM wire harness (see <u>ECM/PCM WIRE</u> <u>HARNESS</u> )
I	20	5	
J	21	×	Dashboard wire harness B (see <b>DASHBOARD WIRE HARNESS B</b> )
K	23	17	Dashboard wire harness A (see <u>DASHBOARD WIRE</u> <u>HARNESS A (LEFT BRANCH)</u> )
L	24	1()	Dashboard wire harness A (see <u>DASHBOARD WIRE</u> <u>HARNESS A (LEFT BRANCH)</u> )
M	22		Dashboard wire harness A (see <u>DASHBOARD WIRE</u> <u>HARNESS A (LEFT BRANCH)</u> )
N	27	6	Dashboard wire harness A (see <b>DASHBOARD WIRE HARNESS A (LEFT BRANCH)</b> )

### 2007 Honda Element EX

2007-08 ELECTRICAL Fuse/Relay Boxes - Element

О	26	12	Dashboard wire harness A (see <u>DASHBOARD WIRE</u> <u>HARNESS A (LEFT BRANCH)</u> )
P		18	ECM/PCM wire harness (see <u>ECM/PCM WIRE</u> <u>HARNESS</u> )
Power window relay		4	,
Q		8	ECM/PCM wire harness (see <u>ECM/PCM WIRE</u> <u>HARNESS</u> )
R		6	ECM/PCM wire harness (see <u>ECM/PCM WIRE</u> <u>HARNESS</u> )
S		2	Dashboard wire harness B (see <b>DASHBOARD WIRE HARNESS B</b> )
Starter cut relay		4	
T		3	Multiplex control unit service check connector
Taillight relay		4	
Turn signal/hazard relay		3	
U		1	Optional connector
V		4	Optional connector
W (Memory erase signal (MES) connector)		2	ECM/PCM wire harness (see <u>ECM/PCM WIRE</u> <u>HARNESS</u> )
X (plugs directly into the multiplex control unit)		8	Dashboard wire harness B (see <b>DASHBOARD WIRE HARNESS B</b> )
Y (plugs directly into the multiplex control unit)		13	Dashboard wire harness A (see <u>DASHBOARD WIRE</u> <u>HARNESS A (LEFT BRANCH)</u> )





<u>Fig. 2: Identifying Under-Dash Fuse/Relay Box</u> Courtesy of AMERICAN HONDA MOTOR CO., INC.