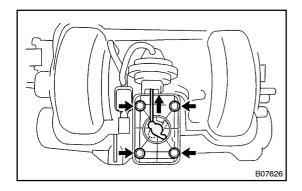
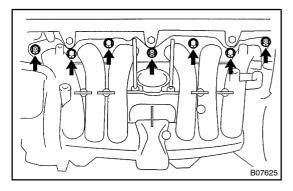
FIOLT-01



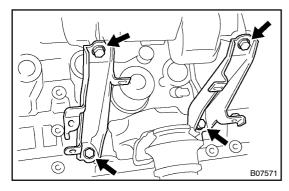
INSTALLATION

- 1. INSTALL INTAKE AIR CONTROL VALVE ASSEMBLY
- (a) Install a new gasket and the intake air control valve assembly with the 4 bolts.
- (b) Connect the vacuum hose to the intake manifold.



2. INSTALL INTAKE MANIFOLD

- (a) Install 6 new gaskets and the intake manifold with the 4 bolts and 3 nuts.
- (b) Connect the brake booster vacuum hose to the intake manifold.
- (c) Connect the PCV hose to the intake manifold.



- (d) Install the No.1 air intake chamber stay with the 2 bolts.
- (e) Install the No.2 air intake chamber stay with the 2 bolts.
- 3. INSTALL DELIVERY PIPE AND INJECTORS (See page FI-25)
- 4. INSTALL THROTTLE BODY (See page FI-41)
- 5. INSTALL OIL DIPSTICK AND GUIDE FOR ENGINE (See page EM-71)
- 6. INSTALL NO.2 ENGINE UNDER COVER
- 7. INSTALL AIR CLEANER ASSEMBLY
- 8. NSTALL AIR CLEANER INLET