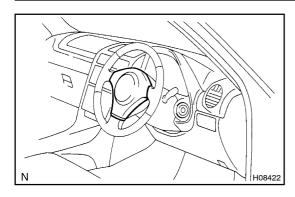
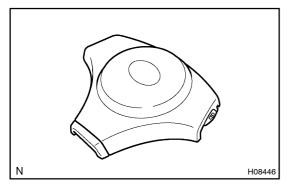
RS010-24





## INSPECTION

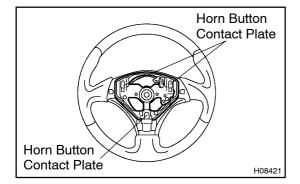
## 1. VEHICLE NOT INVOLVED IN COLLISION

- (a) Do a diagnostic system check. (See page DI-287)
- (b) Do a visual check which includes the following items with the steering wheel pad (with airbag) installed in the vehicle.

Check cuts, minute cracks or marked discoloration on the steering wheel pad top surface and in the grooved portion

# 2. VEHICLE INVOLVED IN COLLISION AND AIRBAG IS NOT DEPLOYED

- (a) Do a diagnostic system check. (See page DI-287)
- (b) Do a visual check which includes the following items with the steering wheel pad (with airbag) removed from the vehicle.
  - Check cuts, minute cracks or marked discoloration on the steering wheel pad top surface and in the grooved portion.
  - Check cuts and cracks in the wire harness, and chipping in the connectors.



• Check the deformation of the horn button contact plate on the steering wheel.

### HINT:

- If the horn button contact plate of the steering wheel is deformed, never repair it. Always replace the steering wheel assembly with a new one.
- N H08422

 There should be no interference between the steering wheel pad and steering wheel, and the clearance should be uniform all the way around when a new steering wheel pad is installed on the steering wheel.

### **CAUTION:**

For removal and installation of the steering wheel pad, see page SR-12 and SR-23, and be sure to follow the correct procedure.

LEXUS IS200 (RM684E)

# 3. VEHICLE INVOLVED IN COLLISION AND AIRBAG IS DEPLOYED

- (a) Do a diagnostic system check. (See page DI-287)
- (b) Do a visual check which includes the following items with the steering wheel pad (with airbag) removed from the vehicle.
  - Check the deformation on the horn button contact plate of the steering wheel.
  - Check the damage on the spiral cable connector and wire harness.

#### HINT:

- If the horn button contact plate of the steering wheel is deformed, never repair it. Always replace the steering wheel assembly with a new one.
- There should be no interference between the steering wheel pad and steering wheel, and the clearance should be uniform all the way around when a new steering wheel pad is installed on the steering wheel.