MAINTENANCE REMINDER LIGHT RESET PROCEDURES

1991 Mitsubishi Montero

1983-96 MAINTENANCE
Chrysler Motors/Mitsubishi Maintenance Reminder Lights

Dodge; Challenger, Colt, Colt Vista, Conquest, Raider, Ram-50

Eagle; Summit, Summit Wagon
Plymouth; Colt, Colt Vista, Sapporo
Mitsubishi; 3000GT, Cordia, Diamante, Eclipse,

Expo/Expo LRV, Galant, Mirage, Montero, Pickup, Precis, Sigma, Starion, Tredia, Van/Wagon

EGR/MAINTENANCE REQUIRED WARNING LIGHT

- 1) On some models, an EGR or MAINTENANCE REQUIRED warning light in dash will come on as a reminder to have EGR system serviced (each 50,000 miles), oxygen sensor replaced (each 80,000 miles) or evaporative carbon canister replaced (100,000 miles).
- 2) After servicing or replacing components, reset mileage counter. On all models except 1987-95 Pickup and 1987-93 Ram-50, reset switch is located on back of instrument cluster.
- 3) On 1987-95 Pickup and 1987-93 Ram-50, reset switch is on lower right corner of instrument cluster, behind instrument cluster face trim. Slide switch to other side to reset indicator light.
- 4) Remove warning light bulb after 150,000 mile servicing on Colt Vista and Wagon. Remove bulb after 120,000 mile servicing on Ram-50.

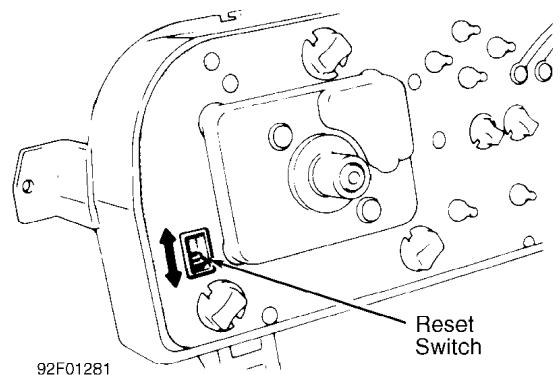
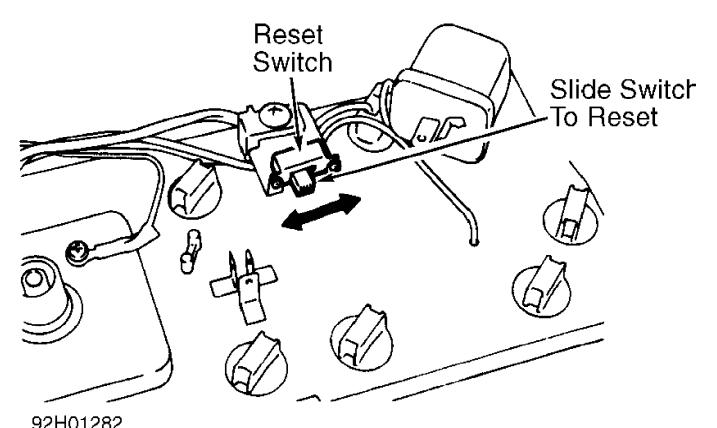



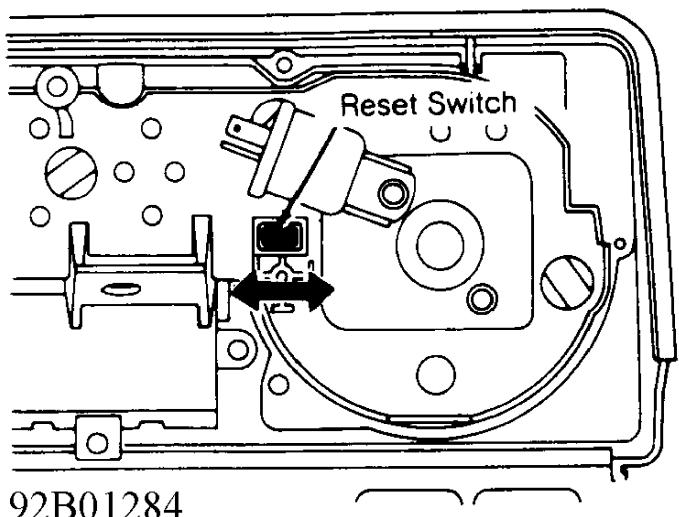
Fig. 1: Locating Warning Light Reset Switch (Colt Vista; Colt Wagon is Similar)
Courtesy of Chrysler Motors.



92H01282 Fig. 2: Locating Warning Light Reset Switch (1985-86 Pickup & Ram-50) Courtesy of Chrysler Motors.



92J01283
Fig. 3: Locating Warning Light Reset Switch (1987-92 Pickup & Ram-50)
Courtesy of Chrysler Motors.



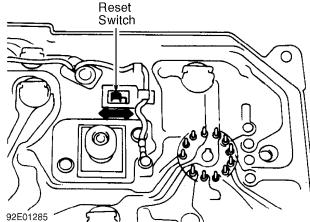


Fig. 5: Locating Warning Light Reset Switch (Van & Wagon) Courtesy of Chrysler Motors.

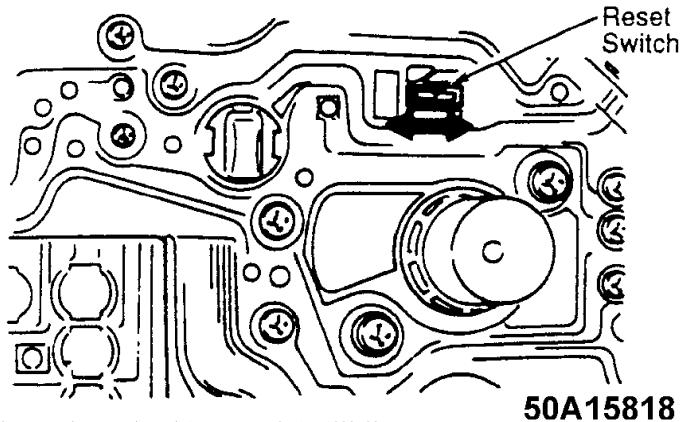
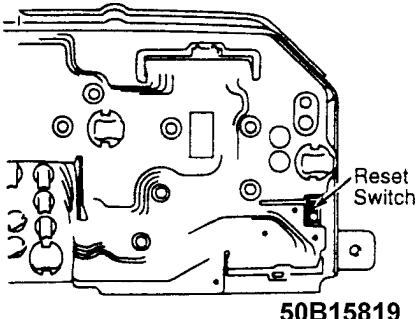


Fig. 6: Locating Warning Light Reset Switch (1983-93 Montero) Courtesy of Chrysler Motors.



50B15819

Fig. 7: Locating Warning Light Reset Switch (1994-96 Montero)
Courtesy of Chrysler Motors.