PERIODIC MAINTENANCE SERVICES

# 15.Front & Rear Differential Gear Oil

# A: REPLACEMENT

# 1. FRONT DIFFERENTIAL (MT MODEL)

Front differential gear oil for MT model lubricates the transmission and differential together. Refer to "Transmission Oil" for replacement procedure. <Ref. to PM-25, Transmission Gear Oil.>

## 2. FRONT DIFFERENTIAL (AT MODEL)

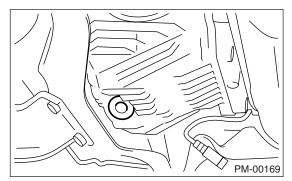
1) Drain the differential gear oil by removing drain plug using  $\text{TORX}^{\textcircled{R}}$  BIT T70.

#### NOTE:

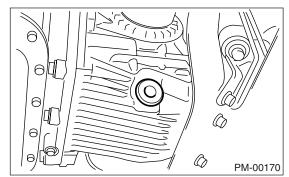
• Before starting work, cool off the differential gear oil well.

• If front differential gear oil adheres to the exhaust pipe, wipe it off completely.

• 4AT model



5AT model



2) Replace the gasket with new one, and then tighten the drain plug to specified torque.

## Tightening torque:

### 70 N m (7.1 kgf-m, 51.6 ft-lb)

3) Fill differential gear oil through the oil level gauge hole up to the upper point of level gauge.

### Recommended gear oil:

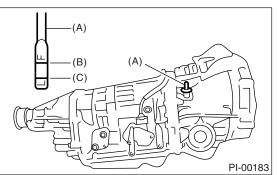
Refer to "RM" section. <Ref. to RM-2, LUBRI-CANTS, RECOMMENDED MATERIALS, Recommended Materials.> NOTE:

Each oil manufacturer has its base oil and additives. Thus, do not mix two or more brands.

## Differential gear oil capacity:

#### 4AT model

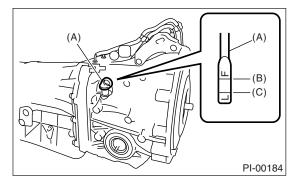
1.1 — 1.3 ℓ (1.2 — 1.4 US qt, 1.0 — 1.1 Imp qt)



- (A) Oil level gauge
- (B) Upper level
- (C) Lower level

### 5AT model

1.3 — 1.5 ♀ (1.4 — 1.6 US qt, 1.1 — 1.3 Imp qt)



- (A) Oil level gauge
- (B) Upper level
- (C) Lower level

# 3. REAR DIFFERENTIAL

- 1) Drain the oil by removing drain plug.
- 2) Remove the filler plug for quick draining oil.
- 3) Install the drain plug after draining oil.

### NOTE:

 Apply liquid gasket to the drain plug threads for T-type.

• Use a new gasket for VA-type.

### Liquid gasket:

THREE BOND 1105 (Part No. 004403010)

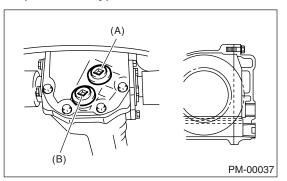
#### Tightening torque:

T-type 49.0 N·m (5.0 kgf-m, 36.2 ft-lb) VA1-type 34 N·m (3.5 kgf-m, 25.3 ft-lb) VA2-type 29 N·m (3.0 kgf-m, 21.4 ft-lb)

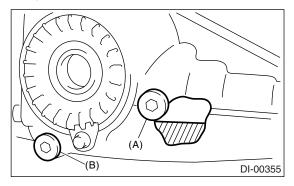
4) Pour oil to the bottom end of filler plug hole.

#### Recommended gear oil: Refer to "RM" section. <Ref. to RM-2, LUBRI-CANTS, RECOMMENDED MATERIALS, Recommended Materials.>

• Except for VA2-type



- (A) Filler plug
- (B) Drain plug
- VA2-type



- (A) Filler plug
- (B) Drain plug

#### *Oil capacity:* 0.8 ℓ (0.8 US qt, 0.7 Imp qt)

### NOTE:

Each oil manufacturer has its base oil and additives. Thus, do not mix two or more brands.

5) Install the filler plug.

### NOTE:

- Apply liquid gasket to the filer plug threads for T-type.
- Use a new aluminum gasket for VA-type.

Liquid gasket: THREE BOND 1105 (Part No. 004403010)

Tightening torque: T-type

49.0 N·m (5.0 kgf-m, 36.2 ft-lb)

VA1-type

34 N·m (3.5 kgf-m, 25.3 ft-lb)

VA2-type

29 N·m (3.0 kgf-m, 21.4 ft-lb)