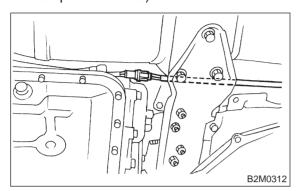
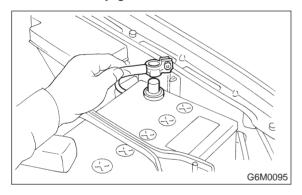
## **SERVICE PROCEDURE**

5) Connect rear oxygen sensor connector. (Except California spec. vehicles)



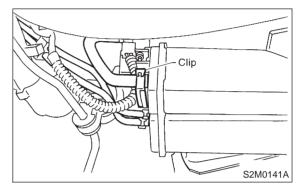
- 6) Lower the vehicle.
- 7) Connect battery ground cable.



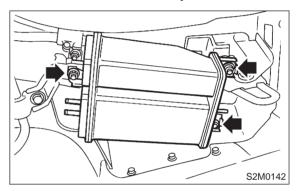
## 3. Canister

## A: REMOVAL AND INSTALLATION

- 1) Lift-up the vehicle.
- 2) Remove clip.
- 3) Remove clip, and disconnect evaporation hoses from canister.



4) Remove canister from body.



5) Installation is in the reverse order of removal.

## Tightening torque:

23±7 N·m (2.3±0.7 kg-m, 16.6±5.1 ft-lb)

