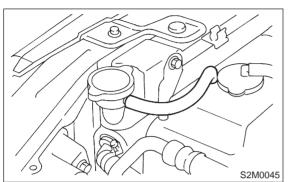
## SERVICE PROCEDURE

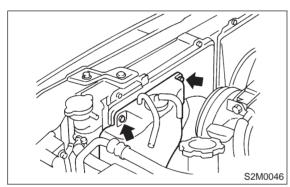
## 8. Reservoir Tank

## A: REMOVAL AND INSTALLATION

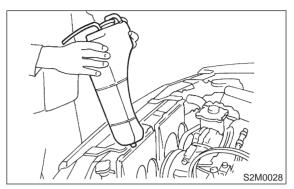
1) Disconnect over flow hose from radiator filler neck position.



2) Remove bolts which install reservoir tank onto radiator main fan shroud.



3) Remove reservoir tank.



- 4) Installation is in the reverse order of removal.
- Tightening torque: 7.4±2.0 N⋅m (0.75±0.20 kg-m, 5.4±1.4 ft-lb)

