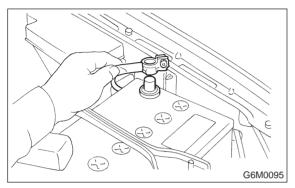
## 12. Pressure Sensor

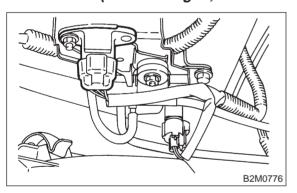
## A: REMOVAL AND INSTALLATION

1) Disconnect battery ground cable.



- 2) Disconnect connector from pressure sensor.
- 3) Disconnect hose from pressure sensor.
- 4) Remove pressure sensor from bracket.
- 5) Installation is in the reverse order of removal.

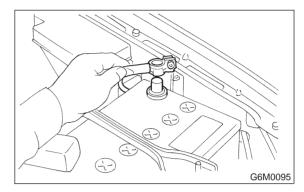
#### Tightening torque: 6.4±0.5 N·m (0.65±0.05 kg-m, 4.7±0.4 ft-lb)



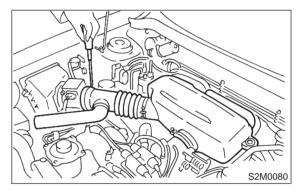
# 13. Idle Air Control Solenoid Valve

### A: REMOVAL AND INSTALLATION

1) Disconnect battery ground cable.



2) Loosen clamp which connects air intake duct to mass air flow sensor.



3) Loosen clamp which connects air intake chamber to throttle body.

