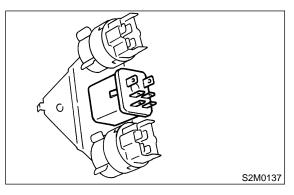
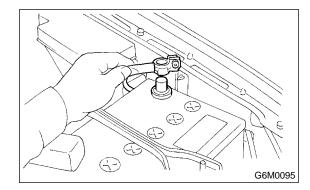
4) Remove main relay from mounting bracket.



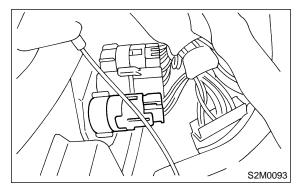
5) Install in the reverse order of removal.

## 19. Fuel Pump Relay

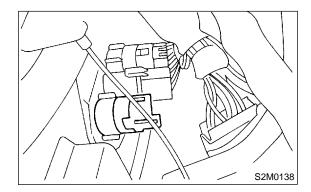
- A: REMOVAL AND INSTALLATION
- 1) Disconnect battery ground cable.



2) Disconnect connector from fuel pump relay.



3) Remove fuel pump relay from mounting bracket.



4) Install in the reverse order of removal.