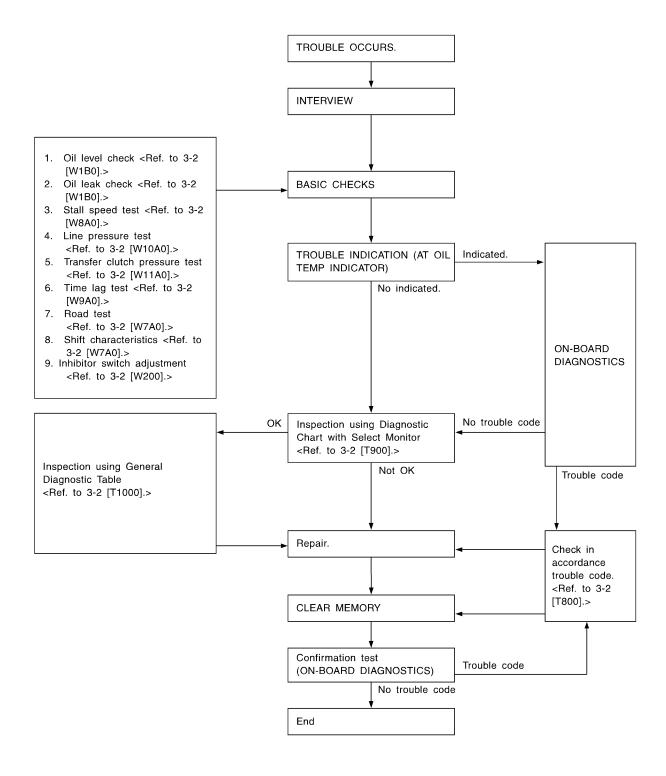
## 6. Diagnostic Chart for On-board Diagnostics System

## A: BASIC DIAGNOSTICS PROCEDURE

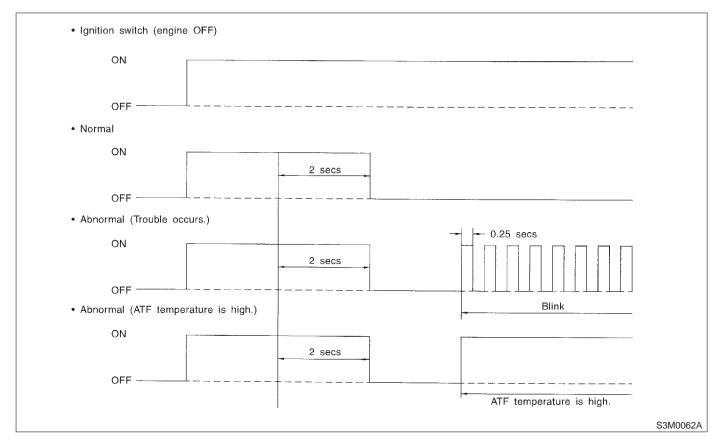


H3M1672H

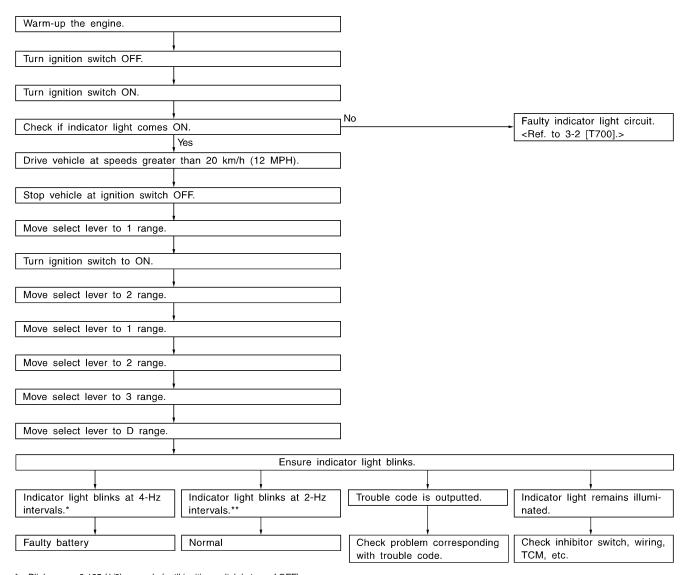
## B: ABNORMAL DISPLAY ON AT OIL TEMP INDICATOR

When any on-board diagnostics item is malfunctioning, the display on the AT OIL TEMP indicator light blinks from the time the malfunction is detected after starting the engine until the ignition switch is turned OFF. The malfunctioning part or unit can be determined by a trouble code dur-

ing on-board diagnostics operation. Problems which occurred previously can also be identified through the memory function. If the AT OIL TEMP indicator does not show a problem (although a problem is occurring), the problem can be determined by checking the performance characteristics of each sensor using the select monitor. Indicator signal is as shown in the figure.



## C: ON-BOARD DIAGNOSTICS



<sup>\* :</sup> Blinks every 0.125 (1/8) seconds (until ignition switch is turned OFF).

\*\* : Blinks every 0.25 (1/4) seconds (until ignition switch is turned OFF).