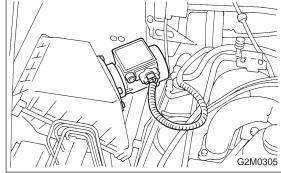
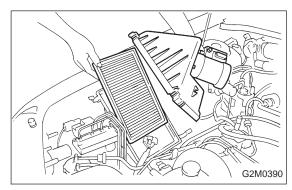


2. Mass Air Flow SensorA: REMOVAL AND INSTALLATION

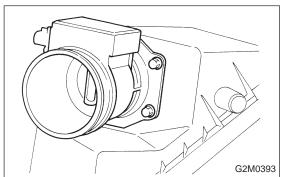
1) Remove air intake duct.



2) Disconnect connector from mass air flow sensor.



3) Remove air cleaner upper cover.



- 4) Remove mass air flow sensor from air cleaner upper cover.
- 5) Installation is in the reverse order of removal.

Tightening torque:

7.4±2.0 N·m (0.75±0.2 kg-m, 5.4±1.4 ft-lb)