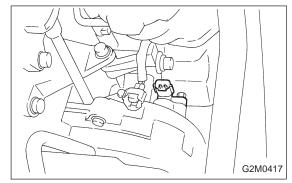


## 10. Camshaft Position Sensor A: REMOVAL AND INSTALLATION

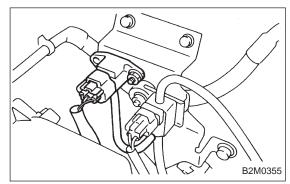
1) Disconnect connector from camshaft position sensor.



- 2) Remove camshaft position sensor from camshaft support LH.
- 3) Installation is in the reverse order of removal.

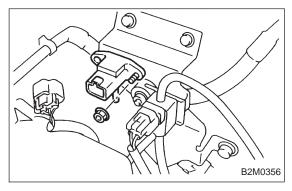
## Tightening torque:

6.4±0.5 N·m (0.65±0.05 kg-m, 4.7±0.4 ft-lb)



## 11. Pressure Sensor (AT model) A: REMOVAL AND INSTALLATION

- 1) Disconnect connector from pressure sensor.
- 2) Disconnect hose from pressure sensor.



- 3) Remove pressure sensor from bracket.
- 4) Installation is in the reverse order of removal.

## Tightening torque:

6.4±0.5 N·m (0.65±0.05 kg-m, 4.7±0.4 ft-lb)