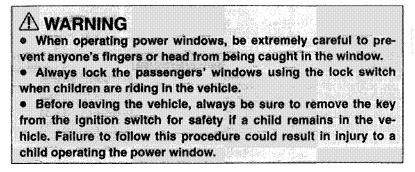
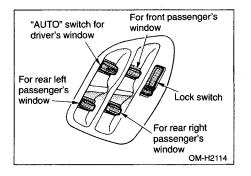
# Power windows (if equipped)

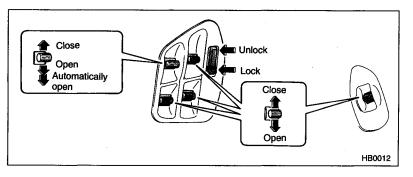


The power windows operate only when the ignition switch is in the "ON" position.

#### Power window switch cluster



- CONTINUED --1-11



All door windows can be controlled by the power window switch cluster at the driver side door.

#### igvee To open or close the driver's window

AUTO switch: This switch has two functions.

Push the switch down until it clicks and release it, the window will fully open. To stop the window halfway, push the switch up lightly.

Push the switch down or up lightly and hold it. The window will open or close as long as it is held.

### ▼ To open or close the passengers' windows

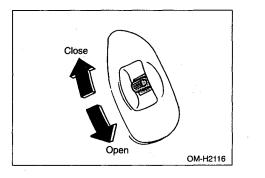
To open the passengers' window, push the appropriate switch down and hold it until the window reaches the desired position. To close the window, push the switch up and hold it until it reaches the desired position.

## $\blacksquare$ To lock the passengers' windows

To lock the passengers' windows, push the lower part of the lock switch. When the lock switch is in the "LOCK" position, the passengers' windows cannot be opened or closed.

#### Doors and locks

#### Passengers' switches



When the lock switch on the power window switch cluster, located on the driver's side door, is in the "LOCK" position, the passengers' windows cannot be operated with the passengers' switches.

To open the window, push the switch down and hold it until the window reaches the desired position. To close the window, push the switch up and hold it until the window reaches the desired position.

1-13