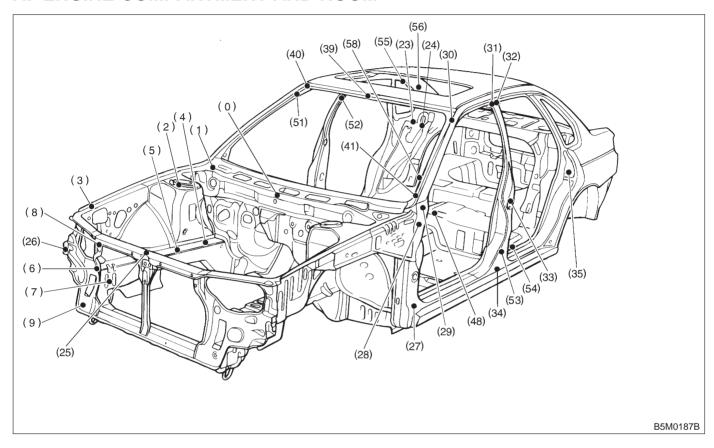
2. Body Datum Points

Various master repair locations are established as datum points used during body repairs. In addition, guide holes, locators and indents are provided to facilitate panel replacement and achieve alignment accuracy.

NOTE:

Left and right datum points are all symmetrical to each other.

A: ENGINE COMPARTMENT AND ROOM



- (0) Cowl panel weather attaching hole 6 mm (0.24 in) dia.
- Hood hinge front attaching hole M8
- (2) Strut mount attaching hole (Front center) 9.5 mm (0.374 in) dia.
- (3) Front fender attaching hole (Tip)
- (4) Rear upper surface of front side frame 12 mm (0.47 in) dia.
- (5) Middle upper surface of front side frame 20 mm (0.79 in) dia.
- (6) Front side frame front upper surface 14×16 mm $(0.55 \times 0.63$ in) dia. oblong hole
- (7) Side frame of front side frame 12 mm (0.47 in) dia.
- (8) Headlight attaching hole at radiator side panel 6.2×9 mm (0.244 \times 0.35 in) dia.
- (9) Radiator panel side (LWR) gauge hole 23 mm (0.91 in) dia.

- (23) Rear strut mount attaching hole (Side) 10 mm (0.39 in) dia.
- (24) Rear strut mount attaching hole (Center) 12 mm (0.47 in) (0.244 \times 0.35 in) dia.
- (25) Radiator panel (UPR) middle hole 6 mm (0.24 in) dia.
- (26) Front fender attaching hole at radiator panel side M6
- (27) Front fender attaching hole at front pillar lower portion M6
- (28) Hinge middle hole at front pillar center 10 mm (0.39 in) dia.
- (29) Front fender attaching hole at front pillar center portion M6
- (30) Retainer attaching square hole at front pillar 7×7 mm (0.28 \times 0.28 in)
- (31) Retainer attaching hole at center pillar (Front) 3.5 mm (0.138 in) dia.

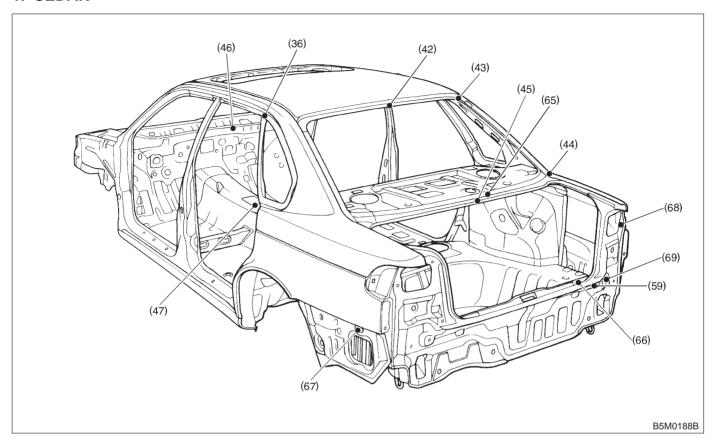
- (32) Retainer attaching hole at center pillar (Rear) 3.5 mm (0.138 in) dia.
- (33) Lower side of rear door hinge M8
- (34) Center pillar (LWR) gauge hole 27 mm (1.06 in) dia.
- (35) Rear quarter outer corner patch attaching hole 5.2 mm (0.205 in) dia.
- (39) Front rail center notch
- (40) Front glass upper locating notch RH: 6.5 mm (0.256 in) dia., LH: 6.5×10 mm (0.256 $\times 0.39$ in) dia. oblong hole
- (41) Stud bolt lower locating notch
- (48) Front center of rear floor pan 8 mm (0.31 in) dia.
- (51) Front upper pillar (Inner) 7 mm (0.28 in) dia.

5-1 [S2A0] 2. Body Datum Points

- (52) Front seat belt adjust plate attaching hole 12 mm (0.47 in)
- (53) Rear door hinge middle hole 10 mm (0.39 in) dia.
- (54) Rear floor, near door 8 mm (0.31 in) dia.
- (55) Trim upper attaching hole at 6 light 8 mm (0.31 in) dia.
- (56) Trim lower attaching hole at 6 light 8 mm (0.31 in) dia.
- (58) Rear floor, near floor strut 15 \times 20 mm (0.59 \times 0.79 in) dia. oblong hole

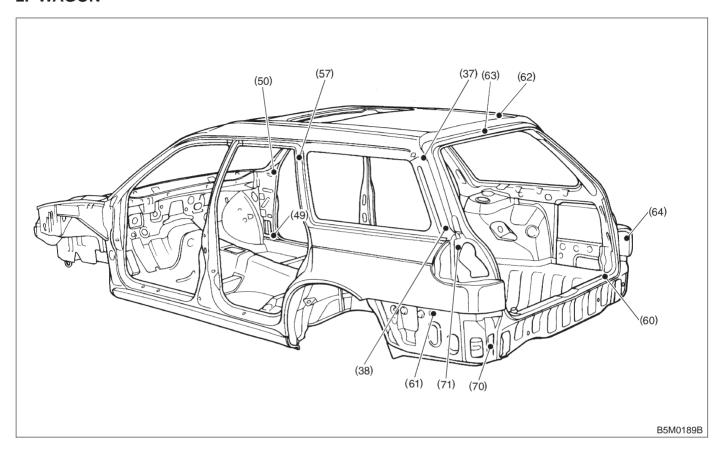
B: LUGGAGE COMPARTMENT AND ROOM

1. SEDAN



- (36) 6 light upper retainer attaching square hole 7×7 mm (0.28 \times 0.28 in)
- (42) Rear rail center notch
- (43) Rear glass upper locating hole RH: 6.5 mm (0.256 in) dia., LH: 6.5×10 mm (0.256 \times 0.39 in) dia. oblong hole
- (44) Rear glass molding attaching square hole 8×8 mm (0.31 \times 0.31 in)
- (45) Rear panel drain locater concave part
- (46) Front panel gauge hole 10 mm (0.39 in) dia.
- (47) Tunnel center M8
- (59) Rear bumper attaching hole 45 mm (1.77 in) dia.
- (65) Rear wiper attaching hole M6
- (66) Trim attaching hole at rear skirt (UPR) 7 mm (0.28 in) dia.
- (67) Rear bumper side attaching hole 6 mm (0.24 in) dia.
- (68) Rear combination light mounting hole 8 mm (0.31 in) dia.
- (69) Rear bumper beam attaching hole RH: 8 mm (0.31 in) dia., LH: 8×12 mm (0.31× 0.47 in) dia. oblong hole

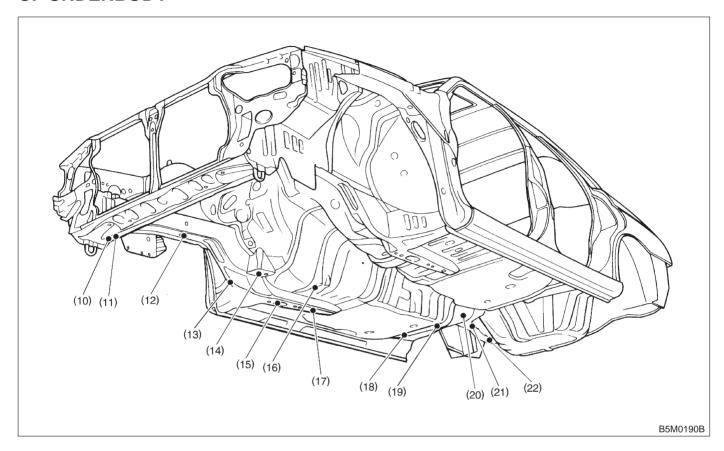
2. WAGON



- (37) D pillar cover attaching hole 12 \times 8 mm (0.47 \times 0.31 in) dia.
- (38) Shoulder mole attaching hole 8 mm (0.31 in) dia.
- (49) Front pillar (LWR) gauge hole 10 mm (0.39 in) dia. (On both Sedan and Wagon)
- (50) Front pillar (UPR) gauge hole 16 mm (0.63 in) dia. (On both Sedan and Wagon)
- (57) Retainer attaching square hole at C pillar (UPR) 7×7 mm (0.28 \times 0.28 in)
- (60) Trim attaching hole at rear skirt (UPR) 15 mm (0.59 in) dia.
- (61) Rear bumper side attaching hole 6 mm (0.24 in) dia.
- (62) Rear seat belt bolt hole 13 mm (0.51 in) dia.
- (63) Rear rail locator concave part

- (64) Buffer attaching hole (UPR) M6
- (70) Rear quarter end (LWR) gauge hole 20 mm (0.79 in) dia.
- (71) Rear combination light mounting hole 7 mm (0.28 in) dia.

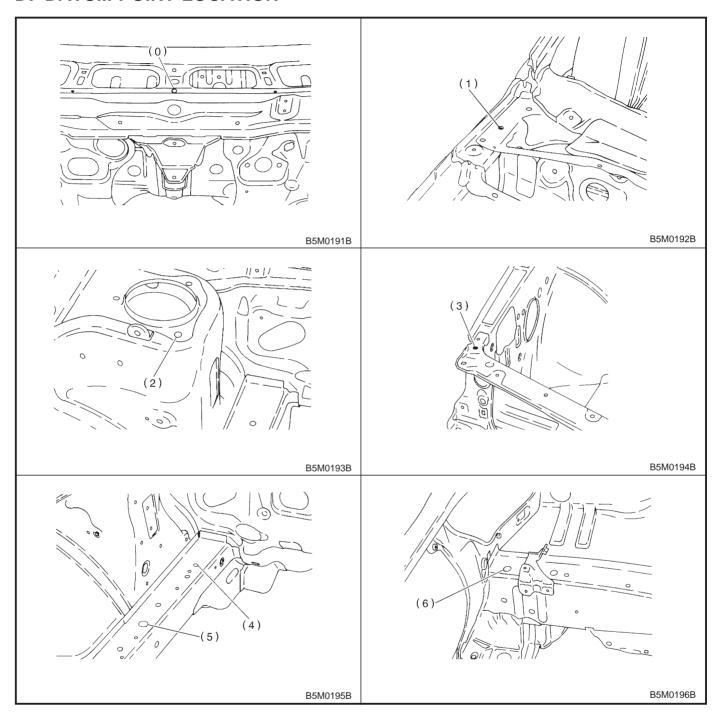
C: UNDERBODY

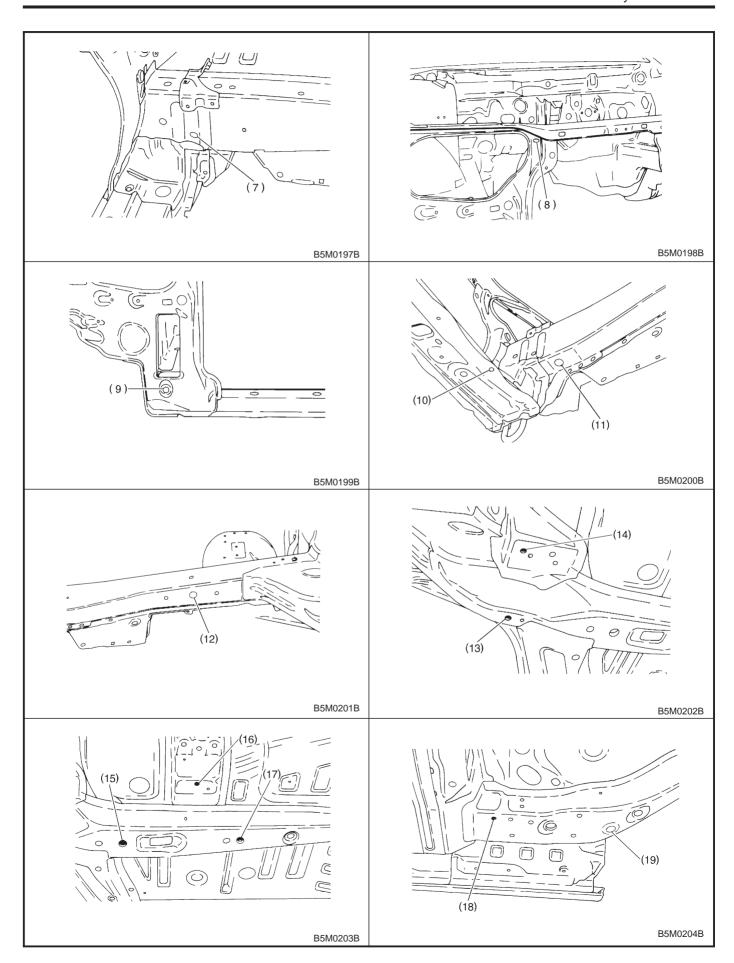


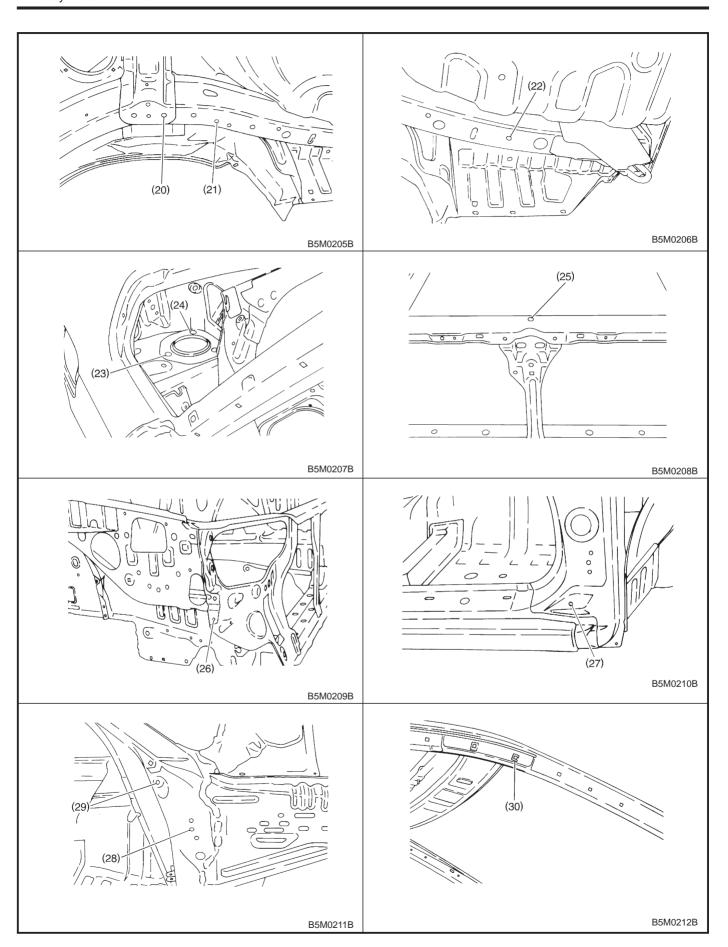
- (10) Radiator panel (LWR) frame gauge hole 10 mm (0.39 in) dia.
- (11) Front side frame front lower surface 20 mm (0.79 in) dia.
- (12) Front side frame center lower surface 20 mm (0.79 in) dia.
- (13) Front suspension attaching hole M14
- (14) Suspension attaching bracket M14

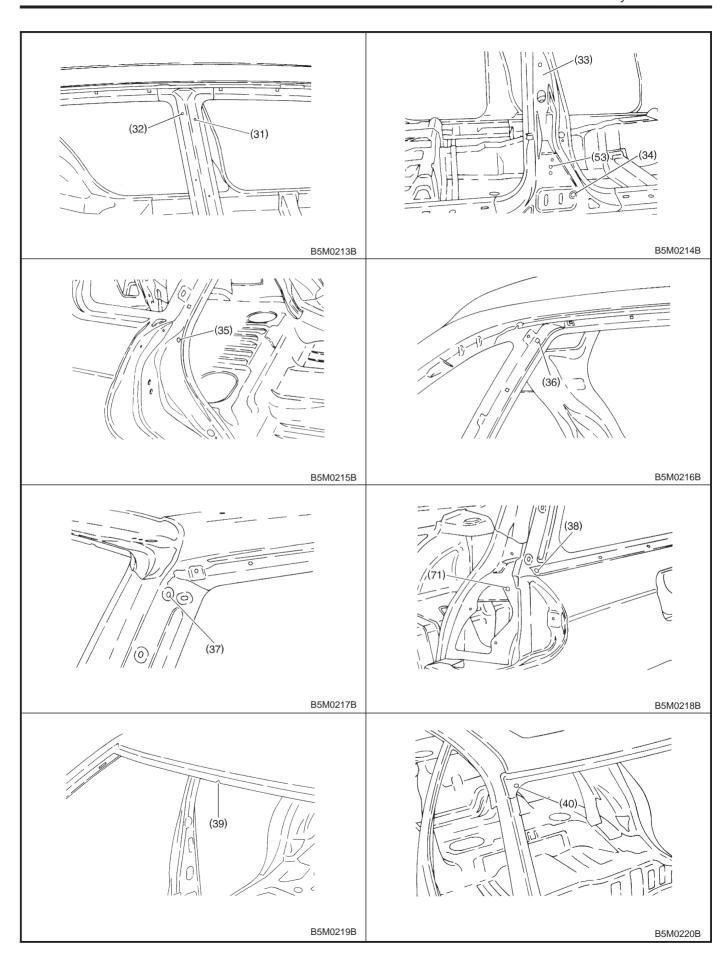
- (15) Front side frame rear lower center surface 20 mm (0.79 in) dia.
- (16) Transmission mount attaching hole M10
- (17) Front side frame rear lower surface 15 mm (0.59 in) dia.
- (18) Rear frame front M12
- (19) Rear frame front hole 25 mm (0.98 in) dia.
- (20) Rear crossmember attaching hole M12
- (21) Rear frame center hole 7 mm (0.28 in) dia.
- (22) Rear frame rear concave part 15 mm (0.59 in) dia.

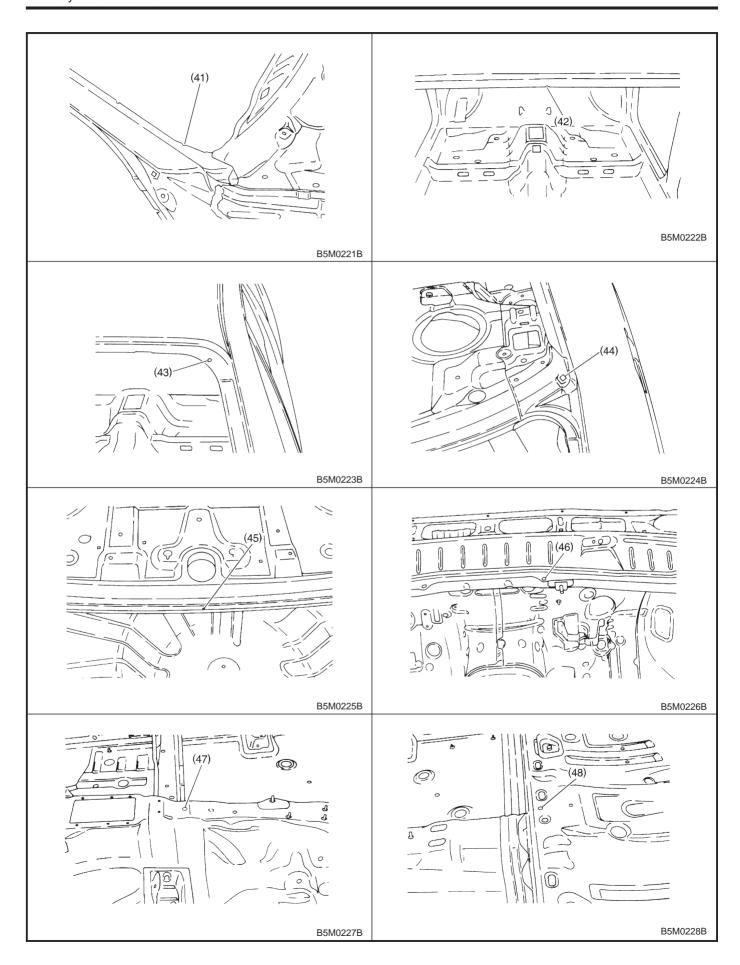
D: DATUM POINT LOCATION

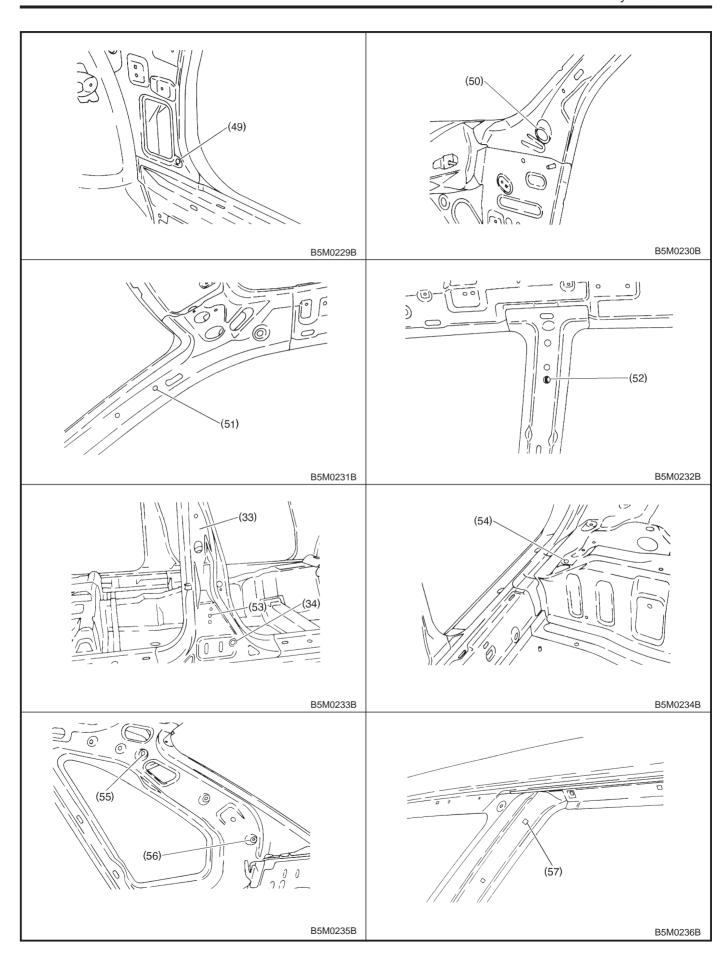


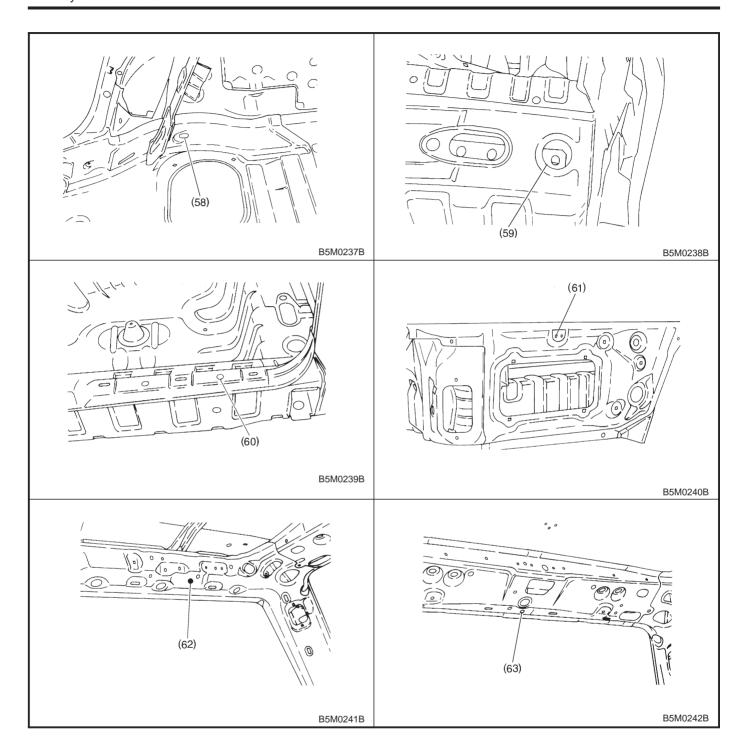












[S2D0] 5-1
2. Body Datum Points

