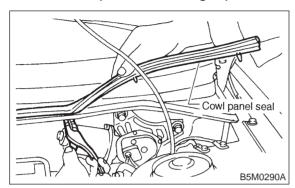
### SERVICE PROCEDURE

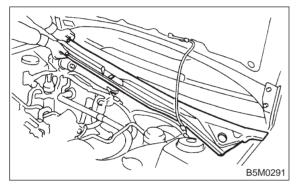
# 10. Cowl Panel

## A: REMOVAL AND INSTALLATION

- 1) Remove wiper arms.
- 2) Open front hood.
- 3) Remove cowl panel seal using a plier.



4) Lift cowl panel and detach it from clips attached to body panel.



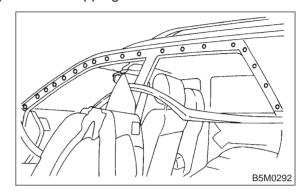
5) Installation is in the reverse order of removal.

#### NOTE:

When installing cowl panel, first attach a middle clip to the cap attached to body panel. Then tap the cowl panel to attach it to other clips.

# 11. Molding and Retainer A: REMOVAL AND INSTALLATION

- 1) Remove weatherstrip.
- 2) Remove tapping screws.



3) Installation is in the reverse order of removal.

#### NOTE

Insert molding and retainer onto hook, then fasten with screws. Insert molding and retainer onto hook, then fasten with screws.

