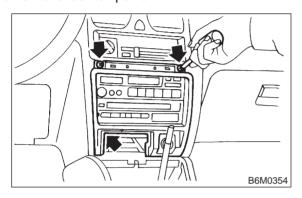
21. Radio, Speaker and Antenna

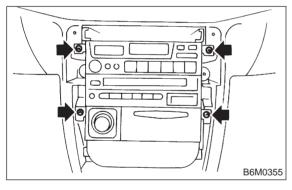
A: REMOVAL AND INSTALLATION

1. RADIO BODY

- 1) Remove hand brake cover.
- 2) Remove console cover.
- 3) Remove screws which secure center panel, and remove center panel.



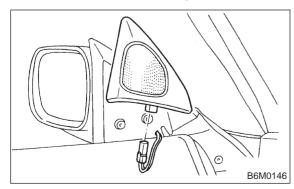
4) Remove fitting screws, and slightly pull radio out of instrument panel.



- 5) Disconnect connectors and antenna feeder cord.
- 6) Installation is in the reverse order of removal.

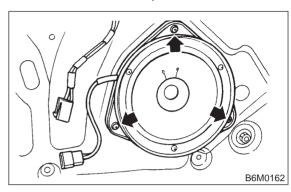
2. FRONT SPEAKER

1) Remove gusset speaker from behind the rearview mirror while disconnecting connector.



- Remove door trim panel. <Ref. to 5-2 [W2A2].>
- 3) Disconnect connector from speaker.

- 4) Remove screws which secure the speaker.
- 5) Remove door mount speaker.



6) Installation is in the reverse order of removal.

3. REAR SPEAKER (SEDAN)

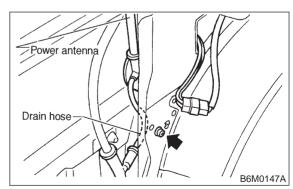
- 1) Remove rear seat cushion and rear backrest.
- 2) Remove left and right rear quarter trim panels.
- 3) Remove rear shelf trim panel.
- 4) Remove screws which secure speaker.
- 5) Remove speaker while disconnecting connector from speaker.
- 6) Installation is in the reverse order of removal.

4. REAR SPEAKER (WAGON)

- 1) Remove door trim panel. <Ref. to 5-2 [W2A2].>
- 2) Disconnect connector from speaker.
- 3) Remove screws which secure the speaker.
- 4) Remove speaker.
- 5) Installation is in the reverse order of removal.

5. POWER ANTENNA

- 1) Remove left side trunk trim (SEDAN), or left side rear lower quarter trim (WAGON).
- 2) Remove special nut (SEDAN).
- 3) Remove bolt which secures power antenna.
- 4) Remove power antenna while disconnecting connector and water drain hose.



5) Installation is in the reverse order of removal.

B: INSPECTION

1. POWER ANTENNA

- 1) Connect battery positive (+) terminal to terminal No. 3 and connect terminal No. 1 (SEDAN) or No. 6 (WAGON) to ground. Ensure that antenna rod extends properly when battery positive (+) terminal is connected to terminal No. 2 (SEDAN) or No. 4 (WAGON).
- 2) Ensure that antenna rod retracts properly when battery positive (+) terminal is disconnected from terminal No. 2 (SEDAN) or No. 4 (WAGON).

