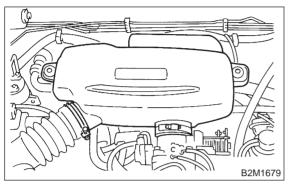
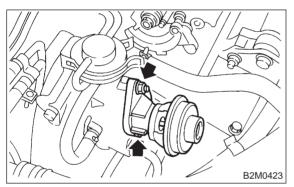
5. EGR Valve (2500 cc Model) A: REMOVAL AND INSTALLATION

1) Remove air intake chamber.



2) Disconnect vacuum hose from EGR valve.
3) Remove bolts which install EGR valve onto intake manifold.



4) Installation is in the reverse order of removal. **CAUTION:**

Replace gasket with a new one.

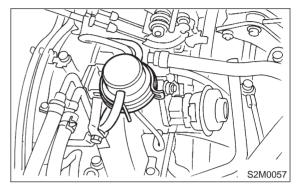
Tightening torque:

18.6±1.5 N·m (1.9±0.15 kg-m, 13.7±1.1 ft-lb)

6. Back-Pressure Transducer (BPT) (2500 cc Model)

A: REMOVAL AND INSTALLATION

- 1) Disconnect vacuum hoses from BPT.
- 2) Remove BPT from bracket.



3) Installation is in the reverse order of removal.