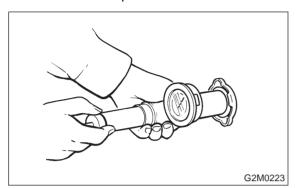
5. Radiator Cap A: INSPECTION

1) Attach radiator cap to tester.



2) Increase pressure until tester gauge pointer stops. Radiator cap is functioning properly if it holds the service limit pressure for five to six seconds.

Standard pressure:

78 — 98 kPa (0.8 — 1.0 kg/cm², 11 — 14 psi)

Service limit pressure:

69 kPa (0.7 kg/cm², 10 psi)

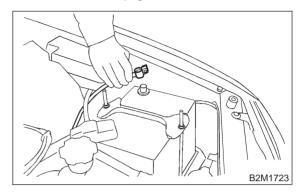
CAUTION:

Be sure to remove foreign matter and rust from the cap in advance; otherwise, results of pressure test will be incorrect.

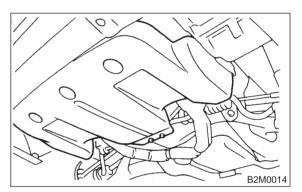
6. Radiator Main Fan and Fan Motor

A: REMOVAL AND INSTALLATION

1) Disconnect battery ground cable.



- 2) Lift-up the vehicle.
- 3) Remove under cover.



4) Disconnect connector of main fan motor.

