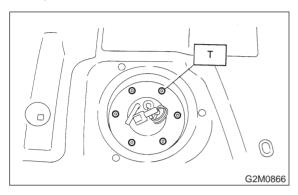
6) Installation is in the reverse order of removal.

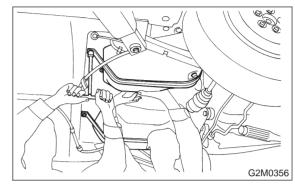
## Tightening torque:

*T*: 4.4±1.5 *N*·*m* (0.45±0.15 kg-m, 3.3±1.1 ft-lb)

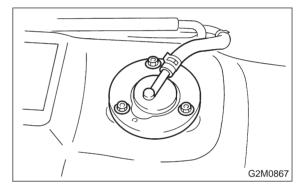


## 10. Fuel Cut Valve

- A: REMOVAL AND INSTALLATION
- 1) Remove fuel tank. <Ref. to 2-8 [W2A0].>



2) Disconnect evaporation hose from fuel cut valve.



- 3) Remove fuel cut valve.
- 4) Installation is in the reverse order of removal.

## Tightening torque:

## 4.4±1.5 N·m (0.45±0.15 kg-m, 3.3±1.1 ft-lb)

