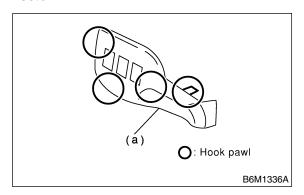
## 4. Cruise Control Main Switch

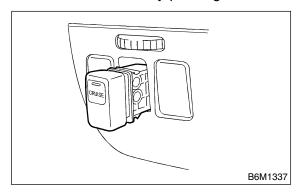
S912498

## A: REMOVAL S912498A18

- 1) Disconnect ground cable from battery.
- 2) Remove switch panel (a) while disconnecting connector.



3) Remove main switch by pushing it outward.

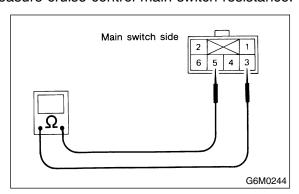


## B: INSTALLATION S912498A11

Install is in the reverse order of removal.

## C: INSPECTION S912498A10

Measure cruise control main switch resistance.



Switch position	Terminal No. 1	Standard
OFF	3 and 5	More than 1 M $\Omega$
ON	3 and 5	Less than 1 $\Omega$

If NG, replace cruise control main switch.