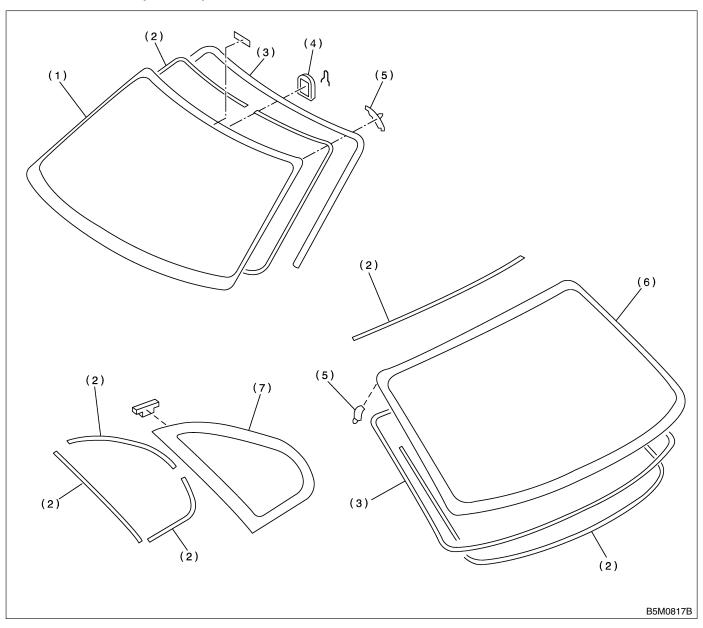
1. General Description s905001

A: COMPONENT S905001A05

1. FIXED GLASS (SEDAN) S905001A0501

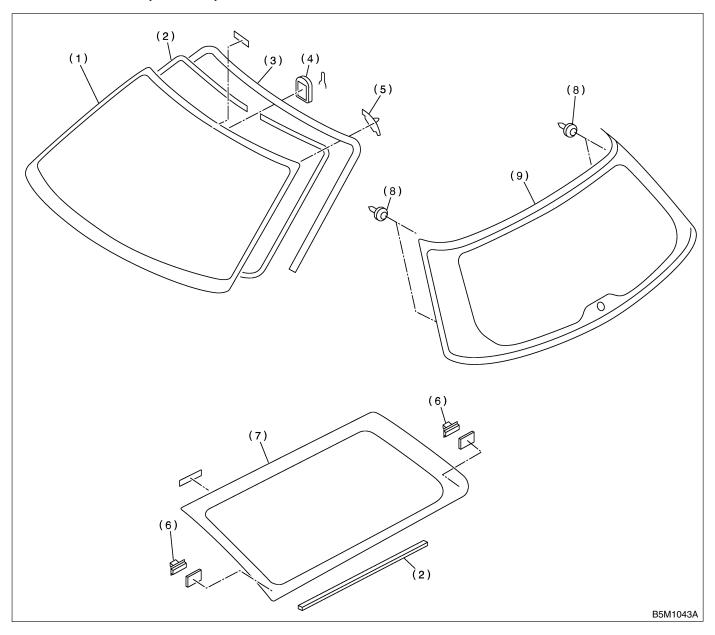


- (1) Windshield glass
- (2) Dam rubber
- (3) Molding

- (4) Rearview mirror mount
- (5) Locate pin
- (6) Rear window glass

(7) 6 light glass

2. FIXED GLASS (WAGON) S905001A0502

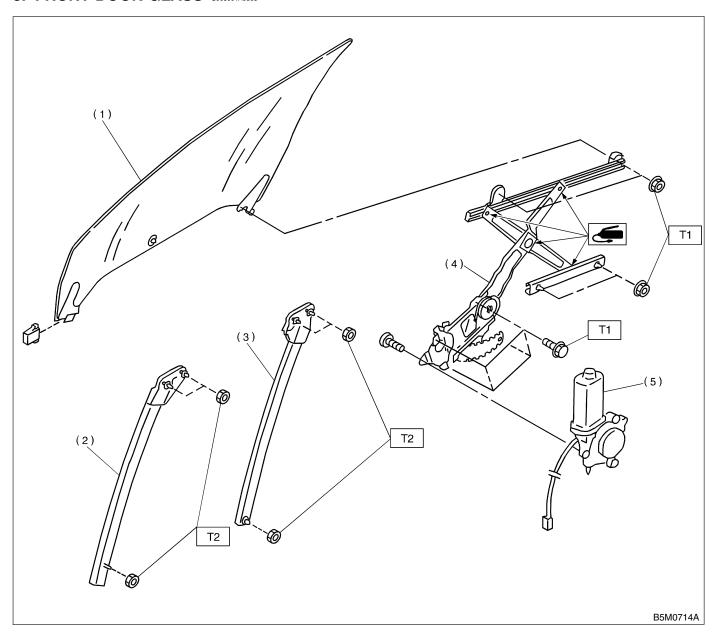


- (1) Windshield glass
- (2) Dam rubber
- (3) Molding

- (4) Rearview mirror mount
- (5) Locate pin
- (6) Fastener

- (7) Rear quarter glass
- (8) Locate pin
- (9) Glass

3. FRONT DOOR GLASS S905001A0503



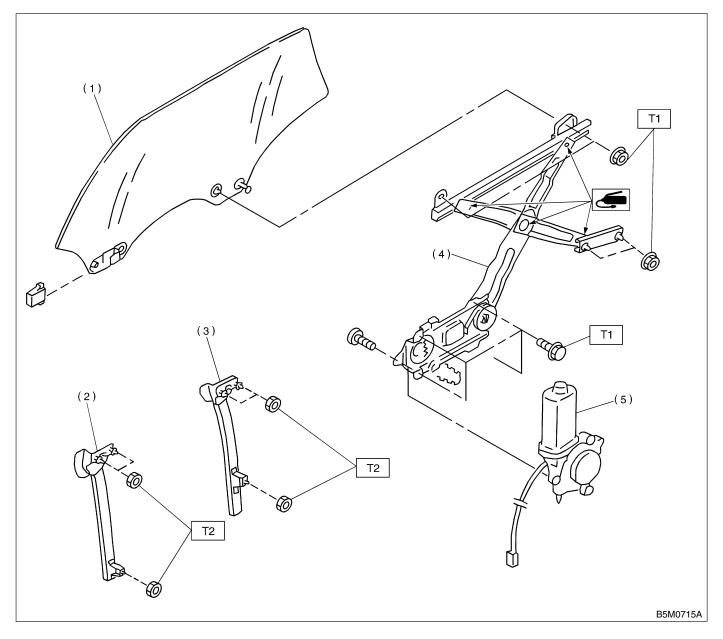
- (1) Glass
- (2) Door sash (Front)
- (3) Door sash (Rear)
- (4) Regulator ASSY

(5) Motor ASSY

Tightening torque: N·m (kgf-m, ft-lb)

T1: 7.35 (0.75, 5.4) T2: 14 (1.4, 10.1)

4. REAR DOOR GLASS S905001A0504



- (1) Glass
- (2) Door sash (Front)
- (3) Door sash (Rear)
- (4) Regulator ASSY

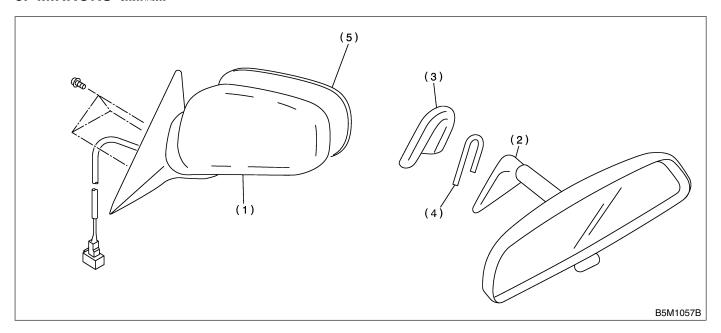
(5) Motor ASSY

Tightening torque: N·m (kgf-m, ft-lb) T1: 7.35 (0.75, 5.4)

T2: 14 (1.4, 10.1)

Glass/Windows/Mirrors

5. MIRRORS \$905001A0505



GENERAL DESCRIPTION

- (1) Outer mirror
- (2) Inner rearview mirror
- (3) Mount
- (4) Spring

(5) Mirror

B: CAUTION S905001A03

- When electrical connectors are disconnected, always conduct an operational check after connecting them again.
- Avoid impact and damage to the glass.

C: PREPARATION TOOL S905001A17

TOOL NAME	REMARKS
Circuit tester	Used for checking voltage and continuity.
Piano wire	Used for window glass removal.
Windshield knife	Used for window glass removal.