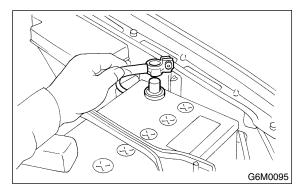
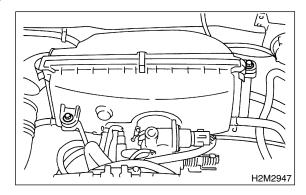
7. Knock Sensor \$175042

A: REMOVAL S175042A18

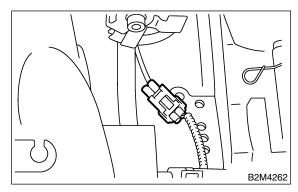
1) Disconnect battery ground cable.



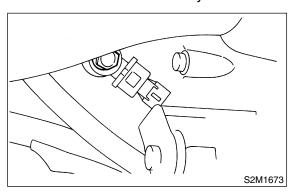
2) Remove air cleaner case.



3) Disconnect knock sensor connector.



4) Remove knock sensor from cylinder block.



B: INSTALLATION S175042A11

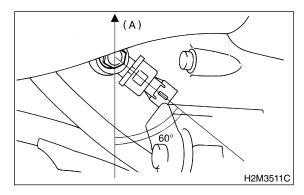
1) Install knock sensor to cylinder block.

Tightening torque:

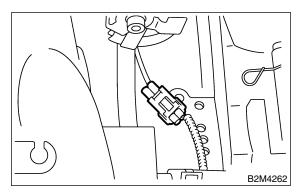
24 N·m (2.4 kgf-m, 17.4 ft-lb)

NOTE:

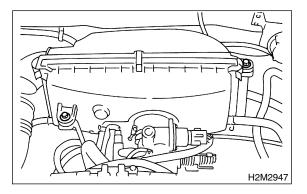
The extraction area of the knock sensor cord must be positioned at a 60° angle relative to the engine rear.



- (A) Front side
- 2) Connect knock sensor connector.



3) Install air cleaner case.



4) Connect battery ground cable.

