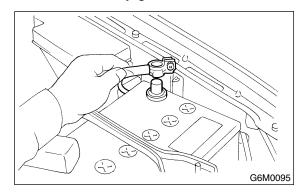
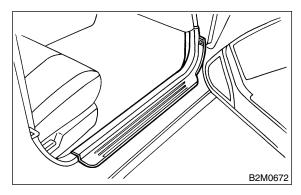
15. Engine Control Module \$175049

A: REMOVAL S175049A18

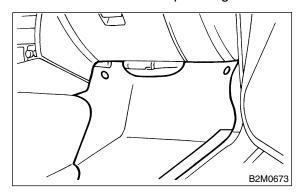
1) Disconnect battery ground cable.



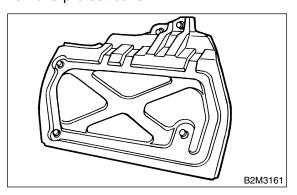
2) Remove lower inner trim of passenger side. <Ref. to EI-43, REMOVAL, Lower Inner Trim.>



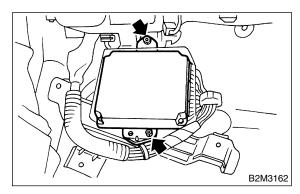
3) Detach floor mat of front passenger seat.



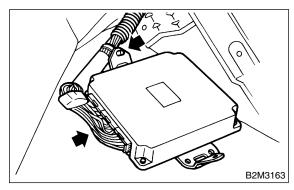
4) Remove protect cover.



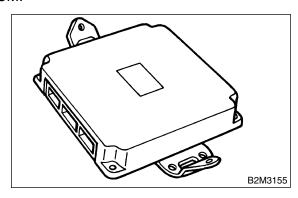
5) Remove nuts which hold ECM to bracket.



6) Remove clip from bracket.



7) Disconnect ECM connectors and take out ECM.



B: INSTALLATION S175049A11

Install in the reverse order of removal.

CAUTION:

When replacing ECM, be careful not to use the wrong spec. ECM to avoid any damage to the fuel injection system.