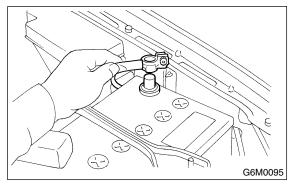
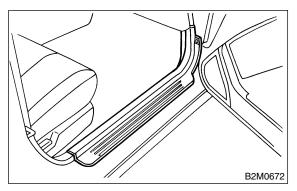
16. Main Relay S175050

- A: REMOVAL S175050A18
- 1) Disconnect battery ground cable.

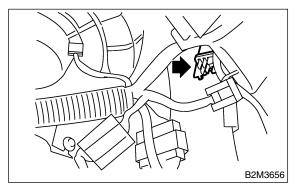


2) Remove lower inner trim of passenger side. <Ref. to EI-43, REMOVAL, Lower Inner Trim.>



3) Disconnect connectors from main relay.

4) Remove bolt which holds main relay bracket on body.



B: INSTALLATION S175050A11

Install in the reverse order of removal.