## **MAIN HARNESS**

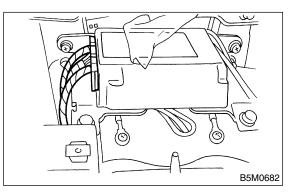
# 7. Main Harness S802310

### A: REMOVAL SB02310A18

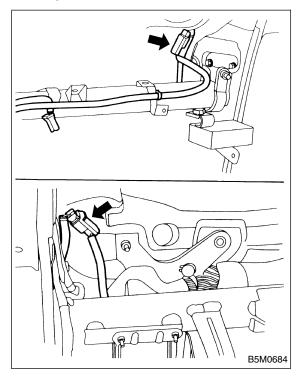
- 1) Turn ignition switch OFF.
- 2) Disconnect ground cable from battery and wait
- for at least 20 seconds before starting work.

3) Remove instrument panel. <Ref. to EI-37, REMOVAL, Instrument Panel Assembly.>

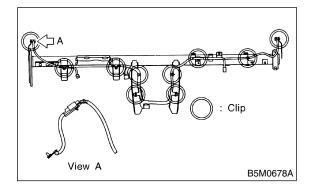
4) Disconnect connector from airbag control module.



5) Disconnect front sub sensor connector (blue) from airbag main harness.



6) Detach clips from steering support beam, and remove main harness.



### B: INSTALLATION S802310A11

Install in the reverse order of removal.

#### C: INSPECTION SB02310A10

Check for the following, and replace damaged parts with new parts.

• Harness and/or connector is damaged.