FUSES & CIRCUIT BREAKERS

1992 Infiniti G20

FUSES & CIRCUIT BREAKERS 1991-95 Infiniti

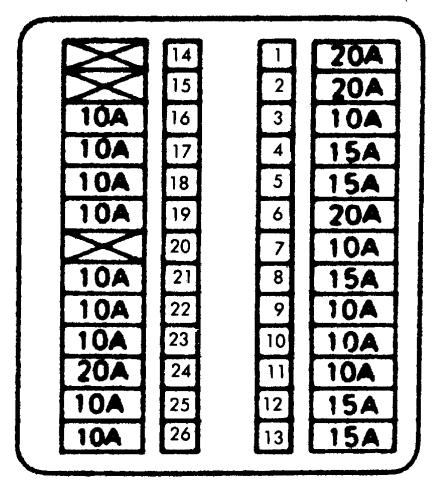
G20

IDENTIFICATION

FUSE & RELAY PANEL LOCATION

Electrical components are protected against shorts by fuses. Main fuse box is located under dashboard on driver's side. An underhood fuse and fusible link box is located next to battery. Relay boxes are located next to battery and on right side of engine compartment.

UNDERDASH FUSE & CIRCUIT BREAKER IDENTIFICATION (1991-93)



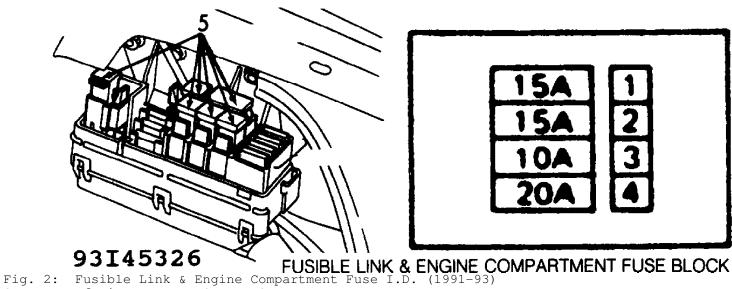
DASH PANEL FUSE BLOCK 93J45327

Fig. 1: Underdash Fuse Panel Identification (1991-93) Courtesy of Nissan Motor Co., U.S.A.

* 1 - 20 Amp Rear Window Defogger

```
2 - 20 Amp
Rear Window Defogger
3 - 10 \text{ Amp}
Shift Lock System Time, Control Unit (A/T Only)
4 - 15 Amp
Blower Motor
5 - 15 Amp
Blower Motor
6 - 20 Amp
Wiper & Washer
7 - 10 Amp
Electronic Control Computer System (ECCS), Bulb Check Relay,
Theft Warning System, Radiator Fan System
8 - 15 \text{ Amp}
Fuel Pump
9 - 10 Amp
Audio, Clock Illumination
10 - 10 Amp
Air Conditioner, Time Control Unit, Theft Warning System
11 - 10 Amp
Door Mirror
12 - 15 Amp
Cigarette Lighter
13 - 15 Amp
Front Foglight
14 - Blank
15 - Blank
16 - 10 Amp
Starting System, Electronic Control Computer System (ECCS),
Clutch Interlock Relay (M/T Only), Daytime Light Unit (Canada
Only)
17 - 10 Amp
Hazard Warning
18 - 10 Amp
Horn, Theft Warning System
19 - 10 Amp
Taillights, Clearance Lights, License Plate Light, Side
Marker Lights, Illumination Lights, Clock, Warning Chime
20 - Blank
21 - 10 Amp
Combination Meter, Shift Lock System, Check Connector, Rear
Window Defogger Relay, Power Antenna Timer, Blower Relay,
Back-Up Light
22 - 10 Amp
Turn Signal
23 - 10 Amp
Electronic Control Computer System (ECCS)
24 - 20 Amp
Stoplights
25 - 10 Amp
Interior Lights, Spotlights, Trunk Room Lights, Time Control
Unit, Theft Warning System, Power Antenna Timer, Two-Point
Motorized Automatic Seat Belt System
26 - 10 Amp
Anti-Lock Braking System, Time Control Unit, Two-Point Motorized Automatic Seat Belt System, Automatic Speed Control
Device (ASCD), Daytime Light Unit (Canada Only)
```

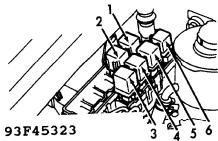
FUSE & FUSIBLE LINK IDENTIFICATION (1991-93)



Courtesy of Nissan Motor Co., U.S.A.

- 1 15 Amp Headlights
- 2 15 Amp
- - Daytime Light Unit (Canada Only)
- 3 10 Amp
 - Electronic Control Computer System (ECCS)
- 4 20 Amp
 - Anti-Lock Brake System
- 5 30 AMP (Fusible Link)
 - Ignition Switch
- 6 30 AMP (Fusible Link)
 - Main Harness
- 7 25 AMP (Fusible Link)
 - ECCS
- 8 75 AMP (Fusible Link)
 - Alternator
- 9 30 AMP (Fusible Link)
 - Radiator Fan System
- 10 30 AMP (Fusible Link)
 - ABS System Relay Box, ABS Control Unit

ENGINE COMPARTMENT RELAYS (RIGHT FENDERWELL - A/T MODELS)



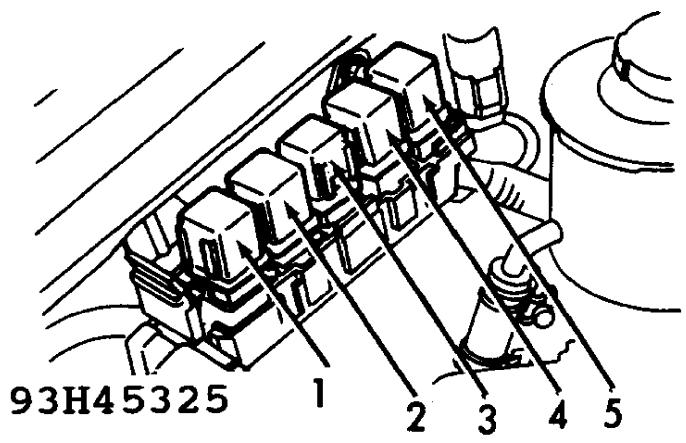
RELAYS (RIGHT INNER FENDER PANEL)

Fig. 3: Engine Compartment Relays (Right Fenderwell - A/T Models) Courtesy of Nissan Motor Co., U.S.A.

1 - Brown Theft Warning Relay - 1

- * 2 Blue
 - Automatic Speed Control Device (ASCD)
- * 3 Blue
 - Air Conditioner Relay
- * 4 Black
- Theft Warning Relay 2
- * 5 Blue
 - Front Foglight Relay
- * 6 Gray
 - Horn Relay

ENGINE COMPARTMENT RELAYS (RIGHT FENDERWELL - M/T MODELS)

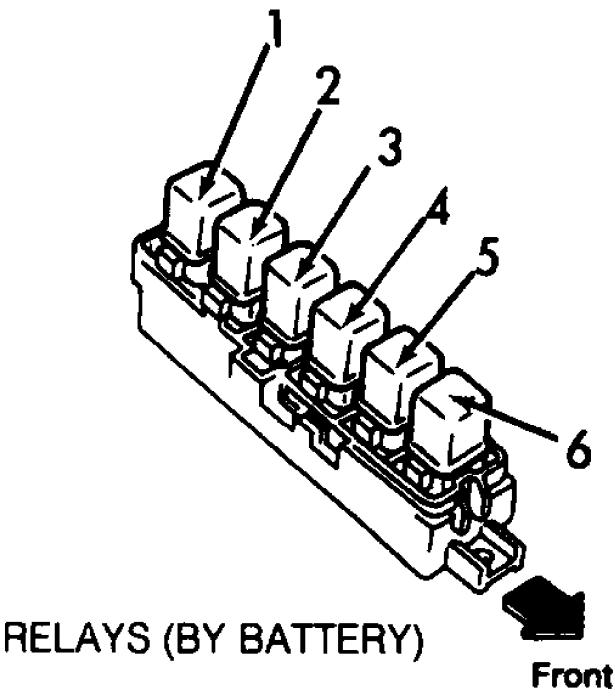


RELAYS (RIGHT INNER FENDER PANEL) M/T MODELS

Fig. 4: Engine Compartment Relays (Right Fenderwell - M/T Models) Courtesy of Nissan Motor Co., U.S.A.

- * 1 Blue
 - Air Conditioner Relay
- * 2 Blue
 - Automatic Speed Control Device Hold Relay (ASCD)
- * 3 Gray
 - Horn Relay
- * 4 Brown
 - Theft Warning Relay 1
- * 5 Black
 - Theft Warning Relay 2

ENGINE COMPARTMENT RELAYS (BY BATTERY) (1991-93)



93G45324

Fig. 5: Engine Compartment Relays (By Battery) (1991-93) Courtesy of Nissan Motor Co., U.S.A.

* 1 - Green Fuel Pump Relay

2 - Blue (1991) Front Foglight Relay (M/T Models) 2 - Green (1992-93) ECCS Relay 3 - Brown (1991) Radiator Fan Relay - 2 (A/T Models) 3 - Brown (1992-93) Radiator Fan Relay - 2 (A/T Models) 3 - Blue (1992-93) Front Foglight Relay (M/T Models) 4 - Blue Radiator Fan Relay - 1 5 - Blue Clutch Interlock Relay (U.S. M/T Models) * 5 - Blue Inhibitor Relay (A/T Models w/o ASCD) 5 - Gray Inhibitor Relay (A/T Models w/ASCD) 6 - Black

Front Wiper Relay

UNDERDASH FUSE & CIRCUIT BREAKER IDENTIFICATION (1993.5-94)

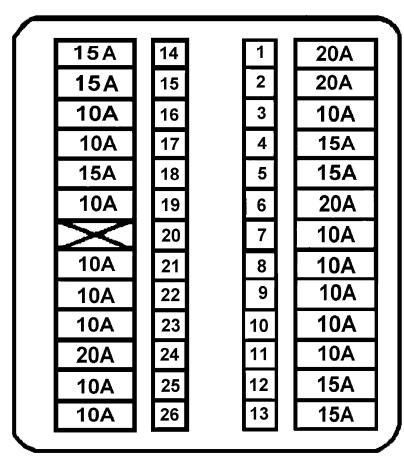


Fig. 6: Underdash Fuse Panel Identification (1993.5-94) Courtesy of Nissan Motor Co., U.S.A.

* 1 - 20 Amp Rear Window Defogger

```
2 - 20 Amp
Rear Window Defogger
 3 - 10 \text{ Amp}
Trunk & Fuel Filler Lid Opener, Multi-Remote Control System
4 - 15 \text{ Amp}
Blower Motor
5 - 15 Amp
Blower Motor
6 - 20 Amp
Wiper & Washer
7 - 10 Amp
Electronic Control Computer System (ECCS), Bulb Check Relay,
Theft Warning System, Radiator Fan System, Starting System,
A/T Control System, A.S.C.D.
8 - 10 Amp
Air Bag System
9 - 10 Amp
Audio, Clock Illumination
10 - 10 Amp
Air Conditioner, Time Control Unit, Theft Warning System
11 - 10 \text{ Amp}
Door Mirror
12 - 15 Amp
Cigarette Lighter
13 - 15 Amp
Front Foglight
14 - 15 Amp
Audio
15 - 15 Amp
Fuel Pump
16 - 10 Amp
Starting System, Electronic Control Computer System (ECCS),
Clutch Interlock Relay (M/T Only), Daytime Light Unit (Canada
Only), Theft Warning System
17 - 10 Amp
Hazard Warning, Multi-Remote Control System
18 - 15 Amp
Horn, A.S.C.D., Theft Warning System
19 - 10 Amp
Taillights, Clearance Lights, License Plate Light, Side
Marker Lights, Illumination Lights, Clock, Warning Chime
20 - Blank
21 - 10 Amp
Combination Meter, Shift Lock System (A/T), Blower Relay,
Data Link Connector (Check Connector), Back-Up Light, Rear
Window Defogger Relay, Daytime Light Unit (Canada), A/T
Control System, Power Antenna Timer, Seat Belt Relay, Heated
Mirror Relay
22 - 10 Amp
Turn Signal
23 - 10 Amp
Electronic Control Computer System (ECCS)
24 - 20 Amp
Stoplights, A.S.C.D, Shift Lock System, ABS System
 25 - 10 Amp
 Interior Lights, Spotlights, Trunk Room Lights, Time Control
Unit, Theft Warning System, Power Antenna Timer
26 - 10 Amp
Anti-Lock Braking System, Time Control Unit, Air Bag System,
Automatic Speed Control Device (ASCD), Multi-Remote Control
 System, Daytime Light Unit (Canada Only)
```

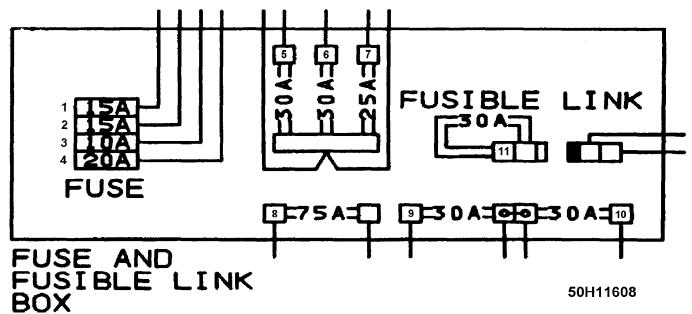
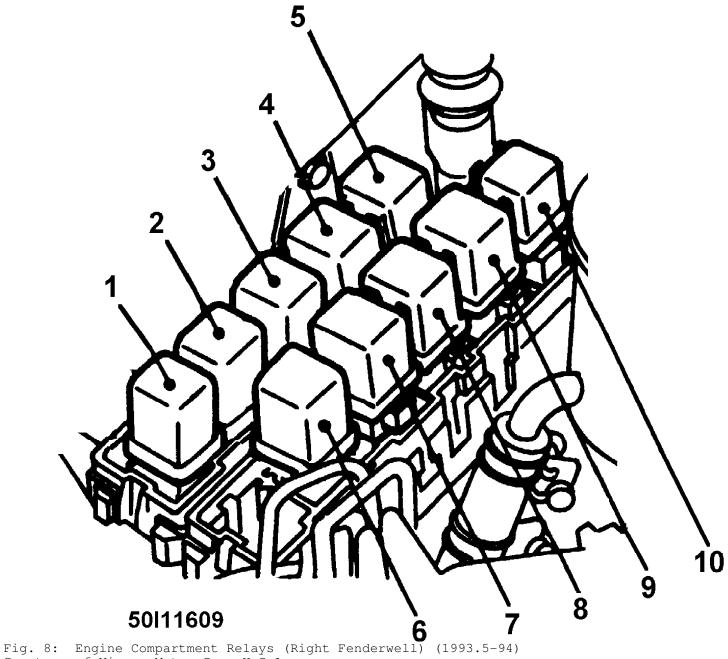


Fig. 7: Fusible Link & Engine Compartment Fuses I.D. (1993.5-94) Courtesy of Nissan Motor Co., U.S.A.

WARNING: Always disconnect battery ground cable before servicing "high-current fuses. It is recommended that "high-current" fuses be replaced by a qualified technician.

- * 1 15 Amp
 - Headlights
- * 2 15 Amp
 - Daytime Light Unit (Canada Only)
- * 3 10 Amp
 - Electronic Control Computer System (ECCS)
- * 4 20 Amp
 - Anti-Lock Brake System
- * 5 30 AMP (Fusible Link)
- Ignition Switch
- * 6 30 AMP (Fusible Link)
 - Main Harness
- * 7 25 AMP (Fusible Link)
- ECCS
- * 8 75 AMP (Fusible Link)
 - Alternator
- * 9 30 AMP (Fusible Link)
- Radiator Fan System
- * 10 30 AMP (Fusible Link)
- Radiator Fan System (Relay-3 A/T Models)
- * 11 30 AMP (Fusible Link)
 - ABS System Relay Box, ABS Control Unit

ENGINE COMPARTMENT RELAYS (RIGHT FENDERWELL) (1993.5-94)



Courtesy of Nissan Motor Co., U.S.A.

WARNING: Always disconnect battery ground cable before servicing "high-current fuses. It is recommended that "high-current" fuses be replaced by a qualified technician.

- 1 Brown
 - Radiator Ran Relay 3
- 2 Brown
 - Horn Relay 2
- 3 Blue (M/T)
- 3 Brown (A/T) Radiator Fan Relay
- * 4 Blue

Automatic Speed Control Device Hold Relay (ASCD)

* 5 - Blue

Front Foglight Relay

* 6 - Blue

Air Conditioner Relay

* 7 - Blue

Daytime Light Relay (Canada)

* 8 - Blue

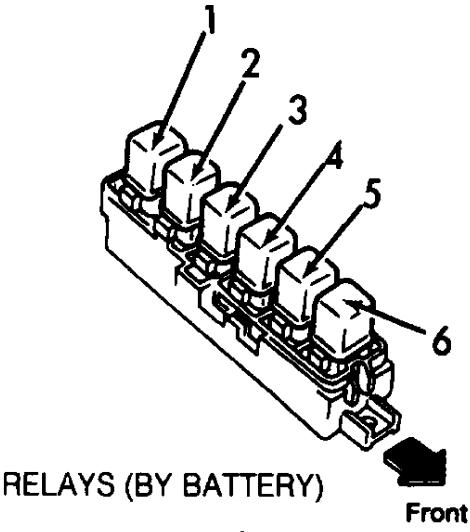
Heated Mirror Relay

* 9 - Brown

Theft Warning Relay - 1

* 10 - Gray Horn Relay

ENGINE COMPARTMENT RELAYS (BY BATTERY) (1993.5-94)



93G45324

Fig. 9: Engine Compartment Relays (By Battery) (1993.5-94) Courtesy of Nissan Motor Co., U.S.A.

WARNING: Always disconnect battery ground cable before servicing "high-current fuses. It is recommended that "high-current"

fuses be replaced by a qualified technician.

- * 1 Black
 - Front Wiper Relay
- * 2 Green ECCS Relay
- * 3 Black
- Theft Warning Relay 2 * 4 Green
- - Fuel Pump Relay
- * 5 Blue
 - Clutch Interlock Relay (U.S. M/T Models)
- * Gray
 - Inhibitor Relay (A/T Models)
- * 6 Brown
 - Radiator Fan Relay 2