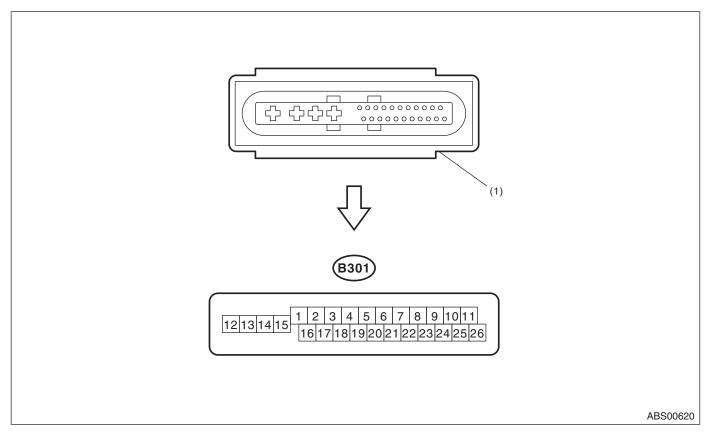
# 5. Control Module I/O Signal

## A: ELECTRICAL SPECIFICATION



 ABS control module and hydraulic control unit (ABSCM&H/U) connector

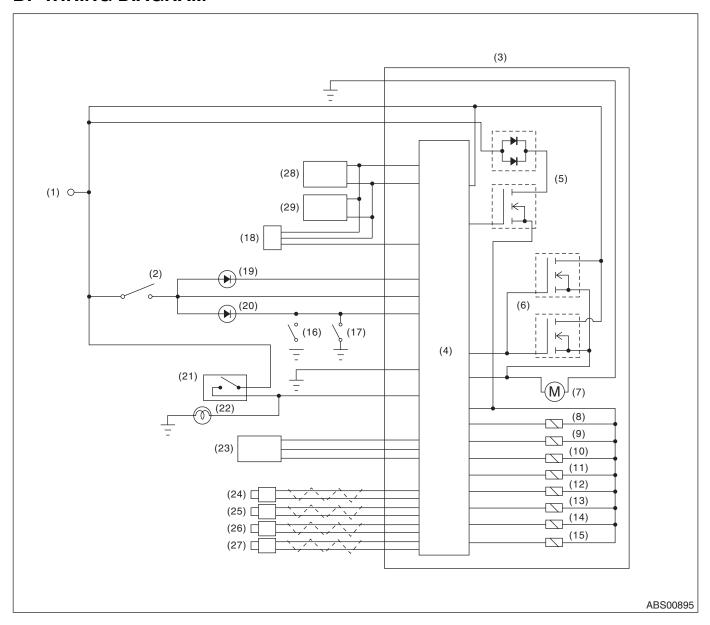
#### NOTE:

- Terminal numbers in ABSCM&H/U connector are shown in the figure.
- ABS warning light illuminates when the connector is removed from ABSCM&H/U.

Description		Terminal No. (+) — (-)	Input/Output signal
ABS wheel speed sensor (Wheel speed sensor)	Front LH wheel	1 — 16	0.12 — 1 V (at 20 Hz)
	Front RH wheel	6 — 5	
	Rear LH wheel	3 — 2	
	Rear RH wheel	19 — 4	
CAN communication circuit (+) (for AT models only)		26	2.5 — 1.5 V pulse signal
CAN communication circuit (–) (for AT models only)		11	3.5 — 2.5 V pulse signal
Valve relay power supply *1		14 — 15	10 — 15 V
Motor relay power supply *1		13 — 15	10 — 15 V
G Sensor	Power supply	24 — 10	4.75 — 5.25 V
	Ground	10	<del>-</del>
	Output	21 — 10	2.1 — 2.5 V when the vehicle is on level surface
Stop light switch *1		20 — 15	Less than 1.5 V when the stop light is OFF; otherwise, 10 — 15 V when the stop light is ON.
ABS warning light		22 — 15	After turning the ignition switch ON, 10 — 15 V during 1.5 seconds and less than 1.5 V after 1.5 seconds passed.
Brake warning light (EBD warning light)		8 — 15	After turning the ignition switch ON, 10 — 15 V during 1.5 seconds and less than 1.5 V after 1.5 seconds passed.
Subaru Select Monitor		7 — 15	Less than 1.5 V when no data is received. $0 \longleftrightarrow 12 \text{ V}$ pulse (in communication)
Power supply *1		18 — 15	10 — 15 V when the ignition switch is ON.
Grounding line		15	<del>_</del>

<sup>\*1:</sup> Measure the I/O signal voltage after removing the connector from the ABSCM&H/U terminal.

### **B: WIRING DIAGRAM**

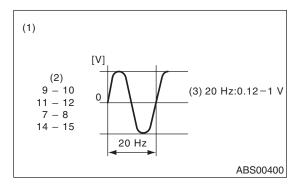


- (1) Battery
- (2) Ignition switch
- (3) ABS control module and hydraulic control unit (ABSCM&H/U)
- (4) ABS control module
- (5) Valve relay
- (6) Motor relay
- (7) Motor
- (8) Front inlet solenoid valve LH
- (9) Front outlet solenoid valve LH
- (10) Front inlet solenoid valve RH

- (11) Front outlet solenoid valve RH
- (12) Rear inlet solenoid valve LH
- (13) Rear outlet solenoid valve LH
- (14) Rear inlet solenoid valve RH
- (15) Rear outlet solenoid valve RH
- (16) Parking brake switch
- (17) Brake fluid level switch
- (18) Data link connector
- (19) ABS warning light
- (20) Brake warning light

- (21) Stop light switch
- (22) Stop light
- (23) G Sensor
- (24) Front ABS wheel speed sensor LH
- (25) Front ABS wheel speed sensor RH
- (26) Rear ABS wheel speed sensor LH
- (27) Rear ABS wheel speed sensor RH
- (28) Transmission control module (AT models)
- (29) Engine control module

## C: WAVEFORM



- (1) ABS wheel speed sensor
- (2) Terminal No.
- (3) Standard output voltage