
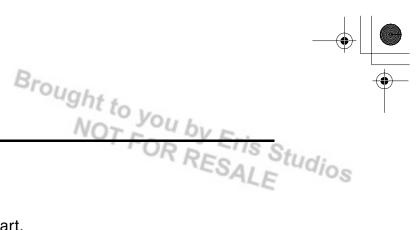
Brought to you by Eris Studios
NOT FOR RESALE

# **EXTERIOR BODY PANELS**





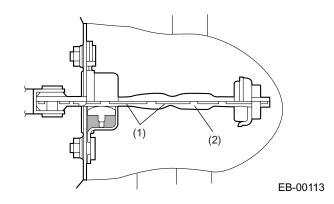
### DOOR

#### EXTERIOR BODY PANELS

## 1. Door

### **A: DOOR CHECKER**

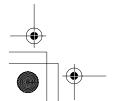
The door checkers are of a type that uses a molded resin part.



- (1) Sheet metal
- (2) Resin

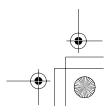


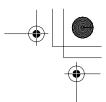










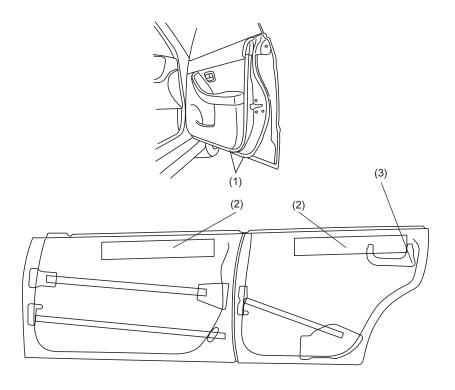


#### **DOOR**

EXTERIOR BODY PANELS

### **B: DOOR CONSTRUCTION**

- All the front and rear doors have in their inside a side door beam, window shoulder area reinforcement and a reinforcement latch.
- The dual sealing provided at the bottom of front doors ensure tight closure.



EB-00114

- (1) Dual sealing
- (2) Reinforcement plate
- (3) Outer handle bracket

