3-2 [W22B2] 23. Dropping Resistor

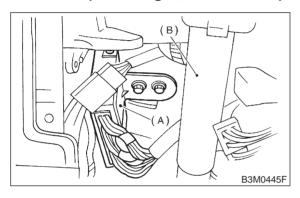
3) Remove TCM from steering support beam.

2. RHD

- 1) Connect connectors to transmission control module.
- 2) Install transmission control module.

Tightening torque:

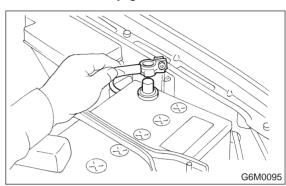
25±5 N·m (2.5±0.5 kg-m, 18.1±3.6 ft-lb)



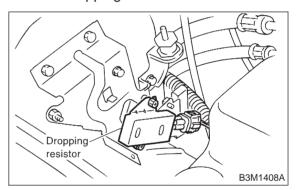
- (A) Transmission control module
- (B) Column shaft
- 3) Installing procedure hereafter is in the reverse order of removal.

23. Dropping Resistor A: REMOVAL AND INSTALLATION

1) Disconnect battery ground cable.



- 2) Remove air intake duct. <Ref. to 2-7 [W1A0].>
- 3) Disconnect connector from dropping resistor.
- 4) Remove dropping resistor from bracket.



5) Installation is in the reverse order of removal.

Tightening torque:

6.4±0.5 N·m (0.65±0.05 kg-m, 4.7±0.4 ft-lb)

